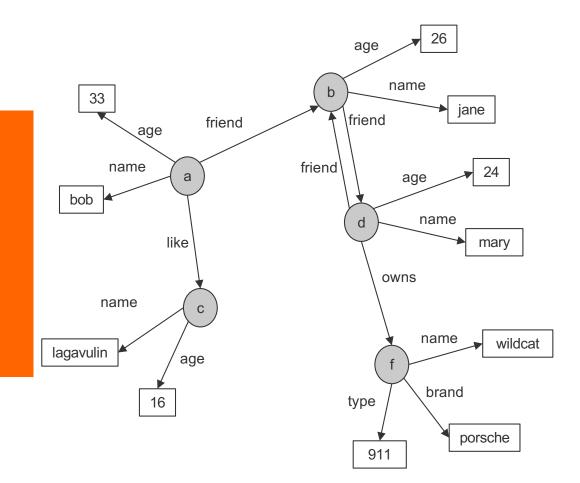


RDF and Knowledge Nets



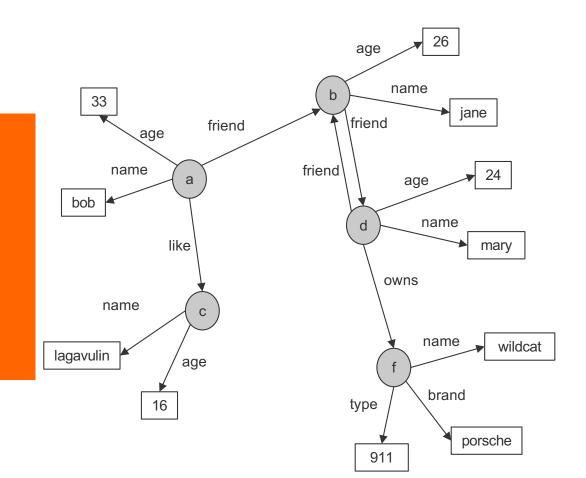
AN EXAMPLE

Example: KnowledgeNets ...



n

Example: KnowledgeNets and Facts



- name(a,bob).
 age(a,33).
 friend(a,b).
 like(a,c).
- name(b,jane).
 age(b,26).
 friend(b,d).

name(c,lagavulin).
age(c,16).

name(d,tom).
age(d,24).
friend(d,b).
owns(d,f).

name(f,wildcat). brand(f,porsche). type(f,911). n

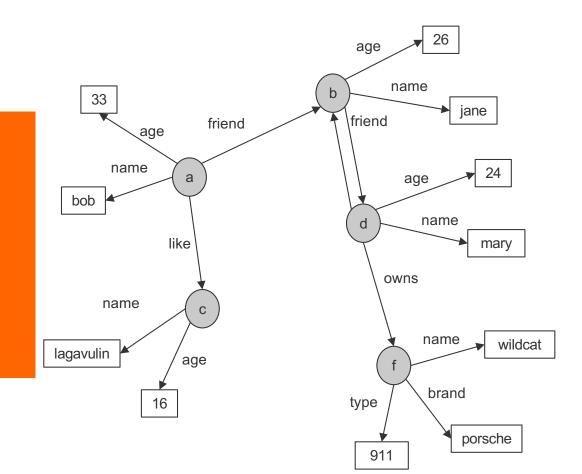
Triples (in PROLOG notation)

Everything is stored in Triples

triple(<start-node>, <relationship>, <end-node>)

Many triples are stored in a Triplestore.

Example: KnowledgeNets and Triples



triple(a,name,bob).
triple(a,age,33).
triple(a,friend,b).
triple(a,like,c).

triple(b,name,jane).
triple(b,age,26).
triple(b,friend,d).

triple(c,name,lagavulin).
triple(c,age,16).

triple(d,name,tom).
triple(d,age,24).
triple(d,friend,b).
triple(d,owns,f).

triple(f,name,wildcat).
triple(f,brand,porsche).
triple(f,type,911).

Types

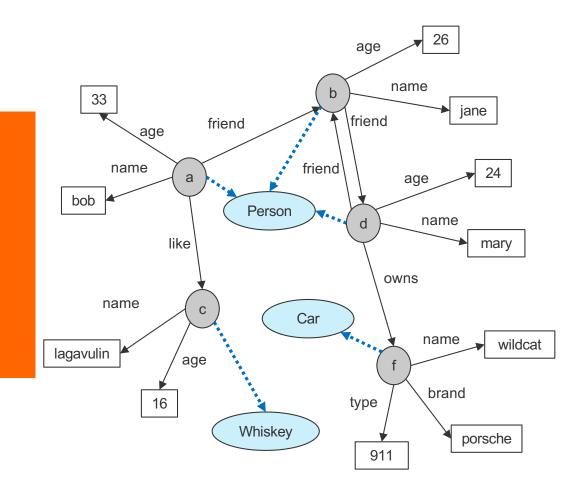
n

- Some nodes are of a specific type
- Relationship to a type can be stored with "rdf:type"

```
triple(<start-node>, rdf:type, <Type>)
```

```
Types are schema elements
```

Example: KnowledgeNets, Triples and Types



triple(a,rdf:type,Person)

triple(a,name,bob).
triple(a,age,33).
triple(a,friend,b).
triple(a,like,c).

triple(b,rdf:type,Person) triple(b,name,jane). triple(b,age,26). triple(b,friend,d).

triple(c,rdf:type,Whiskey)
triple(c,name,lagavulin).
triple(c,age,16).

triple(d,rdf:type,Person)

triple(d,name,tom).
triple(d,age,24).
triple(d,friend,b).
triple(d,owns,f).

triple(f,rdf:type,Car)

triple(f,name,wildcat).
triple(f,brand,porsche).
triple(f,type,911).



University of Applied Sciences and Arts Northwestern Switzerland School of Business

RDF

Basic Ideas of RDF

Basic building block: object-attribute-value triple

- Simple form of object-orientation
- Triple is (also) called a **statement**
- Sometimes also called Subject-Predicate-Object in analogy to the simplified structure of English sentences.
- RDF data source = set of object-attribute-value triples
- RDF has been given a syntax in XML
 - This syntax inherits the benefits of XML
 - Other syntactic representations of RDF possible

The fundamental concepts of RDF

Resources

n

- Properties
- Statements

Resources

- We can think of a resource as an object, an instance, a "thing" we want to talk about
 - In the example: a, b, c, d,
- Every resource has a URI, a Universal Resource Identifier
- A URI can be
 - a URL (Web address) or
 - some other kind of unique identifier
- Example: Every node is a resource

Properties

- They describe relations between resources
 - E.g. "name", "age", "brand", etc.
- Properties are a special kind of resources
- Properties are also identified by URIs !!
- Advantages of using URIs:
 - A global, worldwide, unique naming scheme (idea)
 - Reduces the homonym problem of distributed data representation

Statements

- Statements assert the properties to resources
- A statement is an object-attribute-value triple
 - It consists of a resource, a property, and a value
- Values can be resources or literals
 - Literals are atomic values (strings, numbers, etc)

RDF in XML Notation

<?xml version="1.0"?> <rdf:RDF xmlns="http://www.unicam.it/ke#" xml:base="http://www.unicam.it/ke" xmlns:ke="http://www.unicam.it/ke#" xmlns:owl="http://www.w3.org/2002/07/owl#" xmlns:rdf="http://www.w3.org/1999/02/22-rdf-syntax-ns#" xmlns:xml="http://www.w3.org/XML/1998/namespace" xmlns:xsd="http://www.w3.org/2001/XMLSchema#" xmlns:rdfs="http://www.w3.org/2000/01/rdf-schema#">

<!-- http://www.unicam.it/ke#a -->

<rdf:Descriptionrdf:about="http://www.unicam.it/ke#a"> <age>33</age> </rdf:Description>

<rdf:Descriptionrdf:about="http://www.unicam.it/ke#a"> <name rdf:datatype="http://www.w3.org/2001/XMLSchema#string">bob</name> </rdf:Description>

<rdf:Descriptionrdf:about="http://www.unicam.it/ke#a"> <friend rdf:resource="http://www.unicam.it/ke#b"/> </rdf:Description>

<rdf:Descriptionrdf:about="http://www.unicam.it/ke#a"> <like rdf:resource="http://www.unicam.it/ke#c"/> </rdf:Description>

<rdf:Descriptionrdf:about="http://www.unicam.it/ke#a"> <rdf:type rdf:resource="http://www.unicam.it/ke#Person"/> </rdf:Description>

RDF in XML (condensed)

<?xml version="1.0"?> <rdf:RDF xmlns="http://www.unicam.it/ke#" xml:base="http://www.unicam.it/ke" xmlns:ke="http://www.unicam.it/ke#" xmlns:owl="http://www.w3.org/2002/07/owl#" xmlns:rdf="http://www.w3.org/1999/02/22-rdf-syntax-ns#" xmlns:xml="http://www.w3.org/XML/1998/namespace" xmlns:xsd="http://www.w3.org/2001/XMLSchema#" xmlns:rdfs="http://www.w3.org/2000/01/rdf-schema#">

<!-- http://www.unicam.it/ke#b -->

<rdf:Descriptionrdf:about="http://www.unicam.it/ke#b"> <rdf:type rdf:resource="http://www.unicam.it/ke#Person"/> <friend rdf:resource="http://www.unicam.it/ke#d"/> <age rdf:datatype="http://www.w3.org/2001/XMLSchema#integer">26</age> <name rdf:datatype="http://www.w3.org/2001/XMLSchema#integer">26</age> </rdf:Description>

RDF in Turtle

@prefix : <http://www.unicam.it/ke#> .
@prefix owl: <http://www.w3.org/2002/07/owl#> .
@prefix rdf: <http://www.w3.org/1999/02/22-rdf-syntax-ns#> .
@prefix xml: <http://www.w3.org/XML/1998/namespace> .
@prefix xsd: <http://www.w3.org/2001/XMLSchema#> .
@prefix rdfs: <http://www.w3.org/2001/XMLSchema#> .
@base <http://www.unicam.it/ke> .

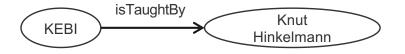
http://www.unicam.it/ke#a
:a rdf:type :Person ;
 :friend :b ;
 :like :c ;
 :age 33 ;
 :name "bob"^^xsd:string .

```
### http://www.unicam.it/ke#b
:b rdf:type :Person ;
   :friend :d ;
   :age 26 ;
   :name "jane"^^xsd:string .
```



RDF SCHEMA

RDF and RDF Schema



- Want to express:
 - There are classes like Courses, Lecturers, Professors, Staff Members etc
 - Relationships between these classes
 - Relationship "isTaughtBy" starts from a Course and ends in a Acadenic Staff Member
- Want to do:
 - Assign (automatically) instances to (all of) their classes
 - Complete the relationships (also on the schema level)

Basic Ideas of RDF Schema

- RDF is a universal language that lets users describe resources in their own vocabularies
 - RDF does not assume, nor does it define semantics of any particular application domain
- The user can do so in RDF Schema using:
 - Classes and Properties
 - Class Hierarchies and Inheritance
 - Property Hierarchies
- The reasoning comes with the schema!

Classes and their Instances

- We must distinguish between
 - Concrete "things" (individual objects) in the domain: "KEBI", "Knut Hinkelmann", etc.
 - Sets of individuals sharing properties called classes: Course, Lecturer, Staff Member etc.
- Individual objects that belong to a class are referred to as instances of that class

The relationship between instances and classes in RDF is defined through rdf:type

Nonsensical Statements disallowed through the Use of Classes

KEBI is taught by Concrete Maths

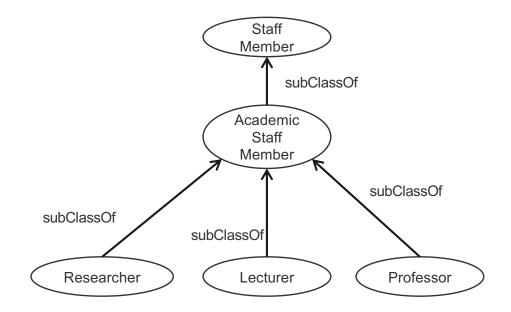
- We want courses to be taught by lecturers only
- Restriction on values of the property "is taught by" (range restriction)
- Room AB1 is taught by Knut Hinkelmann
 - Only courses can be taught
 - This imposes a restriction on the objects to which the property can be applied (domain restriction)
- Range and Domain restrictions are defined with the relations rdfs:range and rdfs:domain

Class Hierarchies

- Classes can be organised in hierarchies
 - A is a subclass of B if every instance of A is also an instance of B
 - Then B is a superclass of A
- A subclass graph need not be a tree
- A class may have multiple superclasses

The relationship between sub- and superclass is defined through rdfs:subClassOf

Class Hierarchy Example



n

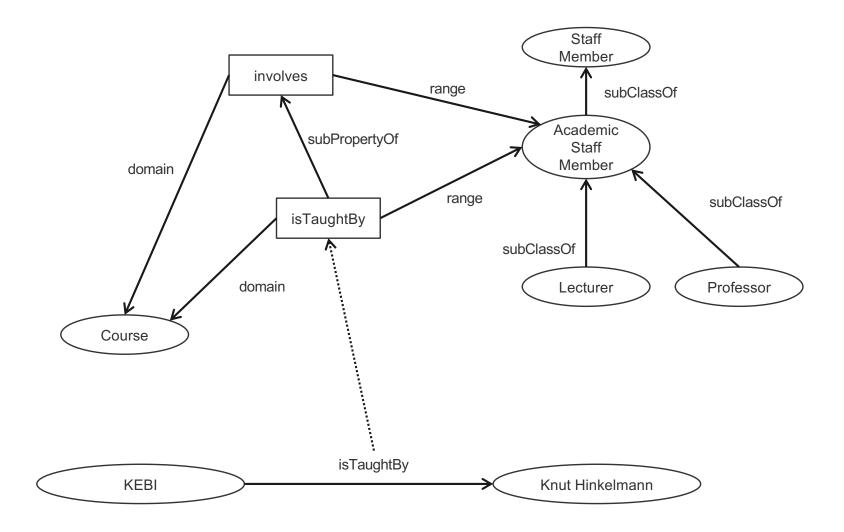
Inheritance in Class Hierarchies

- Range restriction: Courses must be taught by academic staff members only
- Barbara Re is a professor
- She inherits the ability to teach from the class of academic staff members
- This is done in RDF Schema by fixing the semantics of "is a subclass of"
 - It is not up to an application (RDF processing software) to interpret
 "is a subclass of"

Property Hierarchies

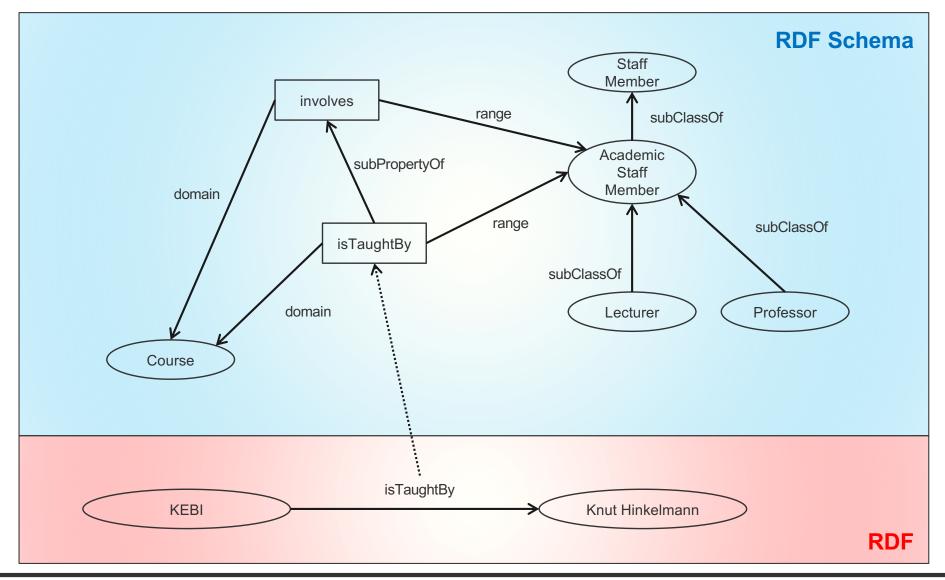
- Hierarchical relationships for properties
 - E.g., "is taught by" is a subproperty of "involves"
 - If a course C is taught by an academic staff member A, then C also involves A
- The converse is not necessarily true
 - E.g., A may be the teacher of the course C, or
 - a tutor who marks student homework but does not teach C
- P is a subproperty of Q, if Q(x,y) is true whenever P(x,y) is true
- The relationship between sub- and superproperties is defined through rdfs:subPropertyOf

RDF Layer vs RDF Schema Layer




n

RDF Layer vs RDF Schema Layer



n



REASONING IN RDF SCHEMA

Semantics based on Inference Rules

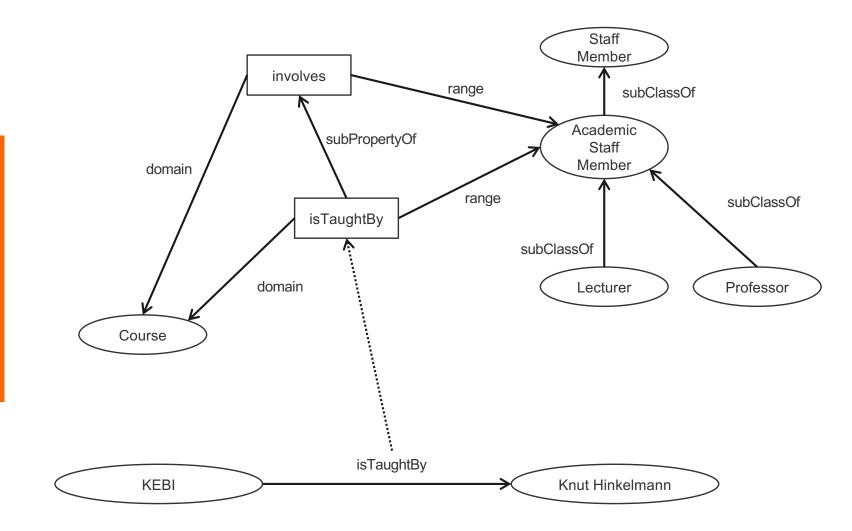
- Semantics in terms of RDF triples
- and sound and complete inference systems
- This inference system consists of inference rules of the form:

IF E contains certain triples THEN add to E certain additional triples

- where **E** is an arbitrary set of RDF triples
- Sometimes inference rules also called entailment rules.

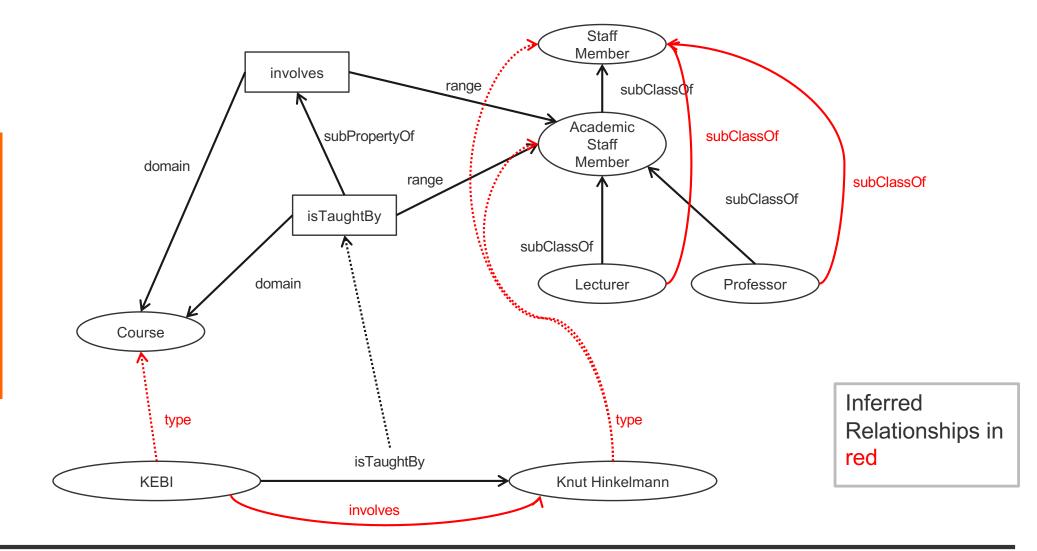
n

Example for Inferences made by Inference Rules (1/2)



n

Example for Inferences made by Inference Rules (2/2)



Example of Inference Rules

```
IF (?x, ?p, ?y),
  (?p, rdfs:range, ?u)
THEN (?y, rdf:type, ?u)
```

```
triple(Y,rdf:type,U) :-
    triple(X,P,Y),
    triple(P,rdfs:range,U).
```

- Any resource ?y which appears as the value of a property
 ?p can be inferred to be a member (type) of ?u
 - This shows that range definitions in RDF Schema are not used to restrict the range of a property, but rather to infer the membership of the range

Example of Inference Rules

```
IF (?x, ?p, ?y),
  (?p, rdfs:domain, ?u)
THEN (?x, rdf:type, ?u)
```

- Any resource ?x which appears as the domain of a property
 ?p can be inferred to be a member of the domain of ?p, i.e.
 ?u
 - This shows that range definitions in RDF Schema are not used to restrict the range of a property, but rather to infer the membership of the range

Further Examples of Inference Rules

```
IF (?x, rdf:type, ?u),
    (?u, rdfs:subClassOf, ?v)
THEN (?x, rdf:type, ?v)
```

```
IF (?u, rdfs:subClassOf, ?v),
(?v, rdfs:subClassOf, ?w)
THEN (?u, rdfs:subClassOf, ?w)
```

```
IF (?x, ?p, ?y)
THEN (?p, rdf:type, rdf:property)
```

RDF(S) Semantics: Examples

- IF (netherlands, rdf:type, EuropeanCountry), (EuropeanCountry, rdfs:subClassOf, Country)
 THEN (netherlands, rdf:type, Country)
- IF (aspirin, alleviates, headache),(alleviates, rdfs:range, Symptom)THEN (headache, rdf:type, Symptom)

RDF(S) Semantics: Examples

- IF (Νετηερλανδσ, rdf:type, ΕυροπεανΧουντρψ), (ΕυροπεανΧουντρψ, rdfs:subClassOf, Χουντρψ)
 THEN (Νετηερλανδσ, rdf:type, Χουντρψ)
- IF (ασπιριν, αλλεωιατεσ, ηεαδαχηε), (αλλεωιατεσ, rdfs:range, σψμπτομ)
 THEN (ηεαδαχηε, rdf:type, σψμπτομ)

All 13 RDFS entailment rules

 $\mathbf{n} \boldsymbol{w}$

Rule Name	If E contains:	then add:	
rdfs1	?u ?p ?n. where ?n is a plain literal (with or without a language tag).	_:nnn rdf:type rdfs:Literal . where _:nnn identifies a blank node <u>allocated to</u> ?n by rule <u>rule lq</u> .	
rdfs2	?p rdfs:domain ?x . ?u ?p ?y .	?u rdf:type ?x .	
rdfs3	?p rdfs:range ?x . ?u ?p ?v .	?v rdf:type ?x .	
rdfs4a	?u ?p ?x .	?u rdf:type rdfs:Resource .	
rdfs4b	?u ?p ?v.	?v rdf:type rdfs:Resource .	
rdfs5	?u rdfs:subPropertyOf ?v . ?v rdfs:subPropertyOf ?x .	?u rdfs:subPropertyOf ?x .	
rdfs6	?u rdf:type rdf:Property .	?u rdfs:subPropertyOf ?u .	
rdfs7	?p rdfs:subPropertyOf ?q . ?u ?p ?y .	?u ?q ?y .	
rdfs8	?u rdf:type rdfs:Class .	?u rdfs:subClassOf rdfs:Resource .	
rdfs9	?u rdfs:subClassOf ?x . ?v rdf:type ?u .	?v rdf:type ?x .	
rdfs10	?u rdf:type rdfs:Class .	?u rdfs:subClassOf ?u .	
rdfs11	?u rdfs:subClassOf ?v . ?v rdfs:subClassOf ?x .	?u rdfs:subClassOf ?x .	
rdfs12	?u rdf:type rdfs:ContainerMembershipProperty .	?u rdfs:subPropertyOf rdfs:member .	
rdfs13	?u rdf:type rdfs:Datatype .	?u rdfs:subClassOf rdfs:Literal .	

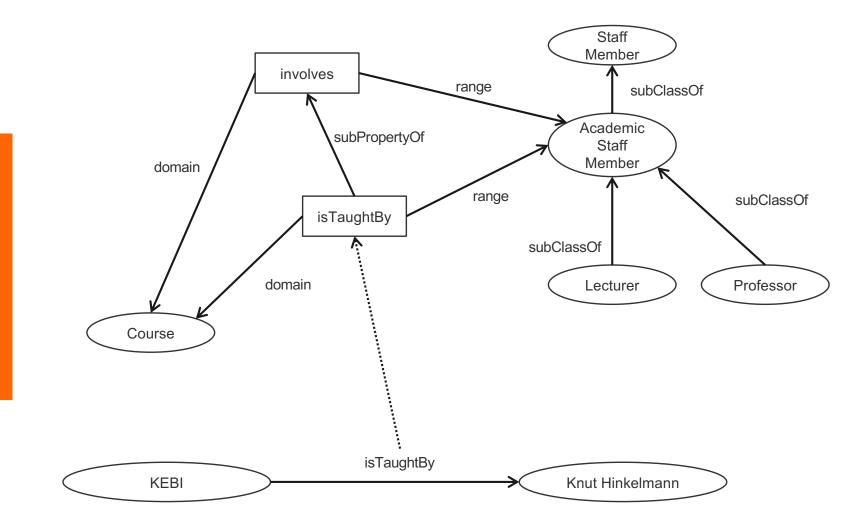
All 13 RDFS entailment rules (sorted)

 $\mathbf{n} \boldsymbol{w}$

Rule Name	If E contains:	then add:
rdfs2	?p rdfs:domain ?x . ?u ?p ?y .	?u rdf:type ?x .
rdfs3	?p rdfs:range ?x . ?u ?p ?v .	?v rdf:type ?x .
rdfs5	?u rdfs:subPropertyOf ?v . ?v rdfs:subPropertyOf ?x .	?u rdfs:subPropertyOf ?x .
rdfs7	?p rdfs:subPropertyOf ?q . ?u ?p ?y .	?u ?q ?y .
rdfs9	?u rdfs:subClassOf ?x . ?v rdf:type ?u .	?v rdf:type ?x .
rdfs11	?u rdfs:subClassOf ?v . ?v rdfs:subClassOf ?x .	?u rdfs:subClassOf ?x .

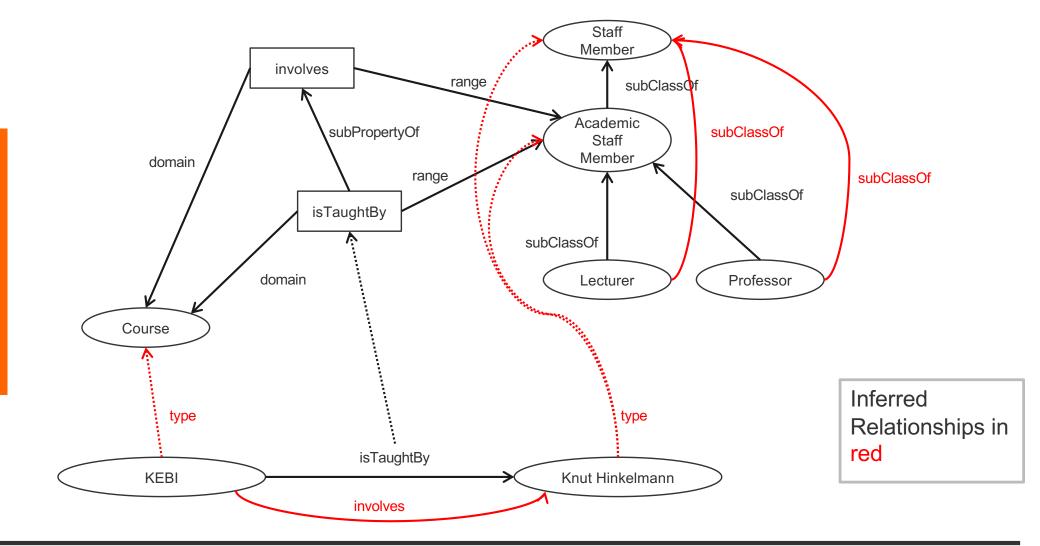
Rule Name	If E contains:	then add:
rdfs6	?u rdf:type rdf:Property .	?u rdfs:subPropertyOf ?u .
rdfs10	?u rdf:type rdfs:Class .	?u rdfs:subClassOf ?u .
rdfs1	?u ?p ?n. where ?n is a plain literal (with or without a language tag).	_:nnn rdf:type rdfs:Literal . where _:nnn identifies a blank node <u>allocated to</u> ?n by rule <u>rule lg</u> .
rdfs4a	?u ?p ?x .	?u rdf:type rdfs:Resource .
rdfs4b	?u ?p ?v.	?v rdf:type rdfs:Resource .
rdfs8	?u rdf:type rdfs:Class .	?u rdfs:subClassOf rdfs:Resource .
rdfs12	?u rdf:type rdfs:ContainerMembershipProperty .	?u rdfs:subPropertyOf rdfs:member .
rdfs13	?u rdf:type rdfs:Datatype .	?u rdfs:subClassOf rdfs:Literal .

Example for Inferences made by Inference Rules (no Inference)

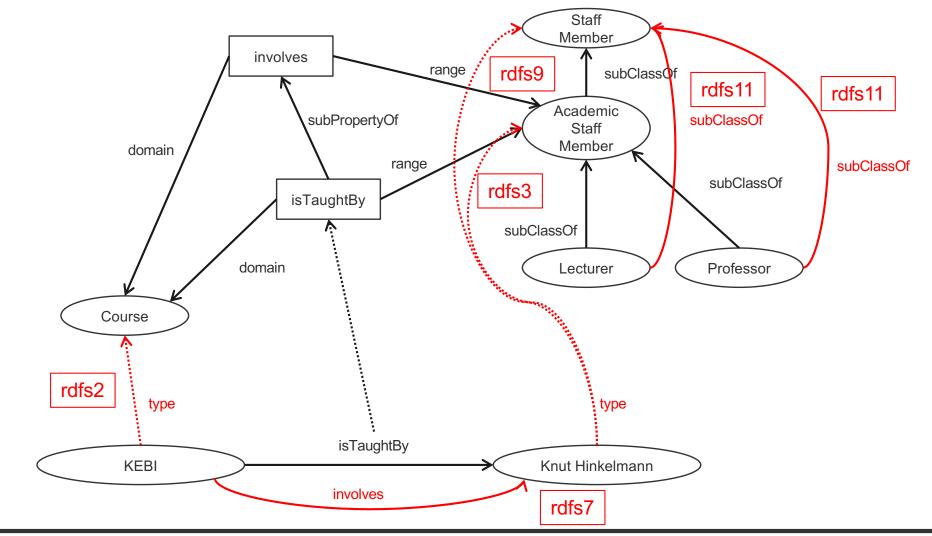


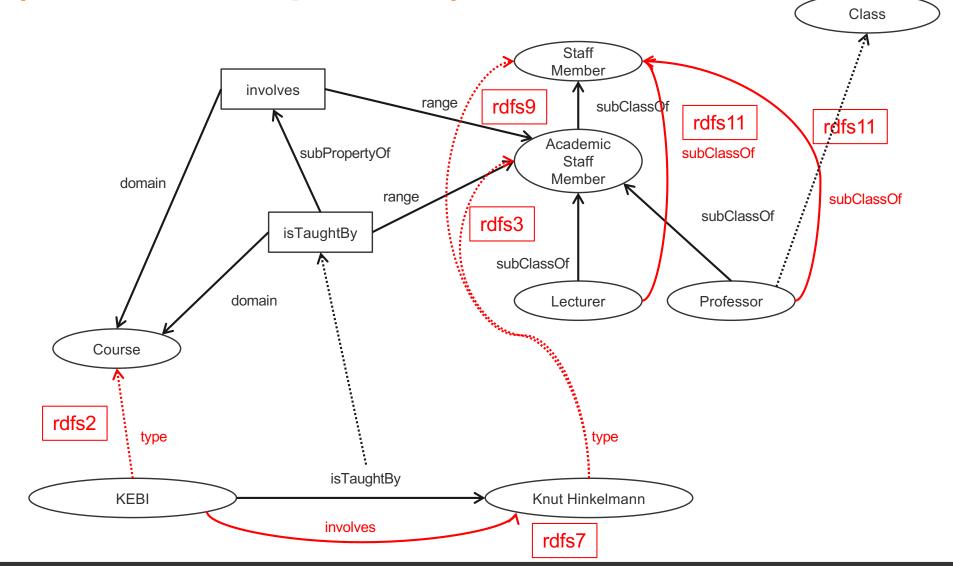
n

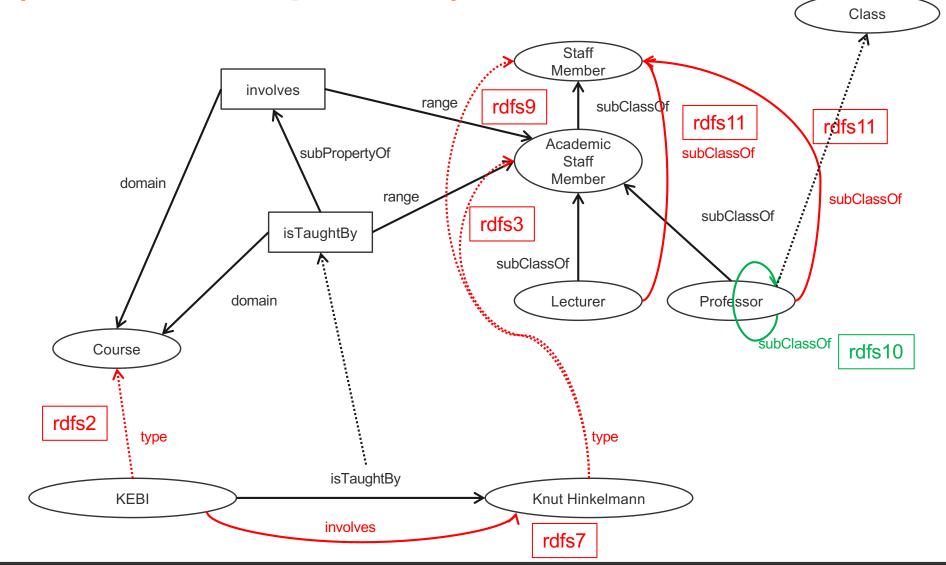
Example for Inferences made by Inference Rules ("useful" inferences)

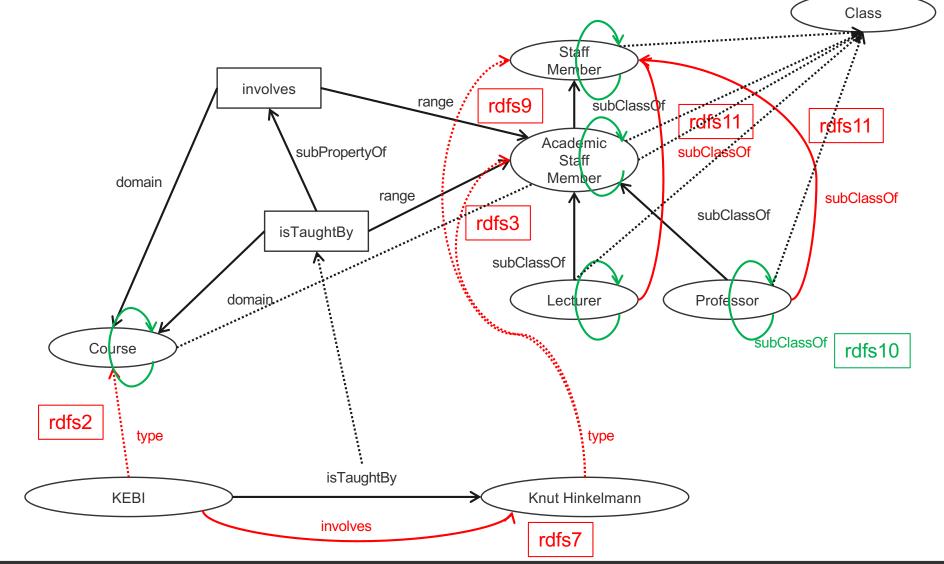


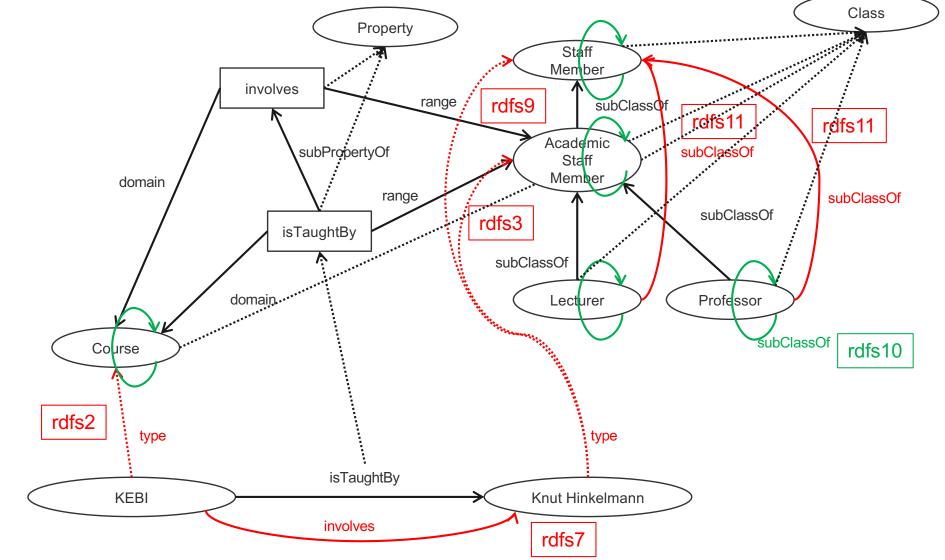
Example for Inferences made by Inference Rules (rules for "usefull" inferences)

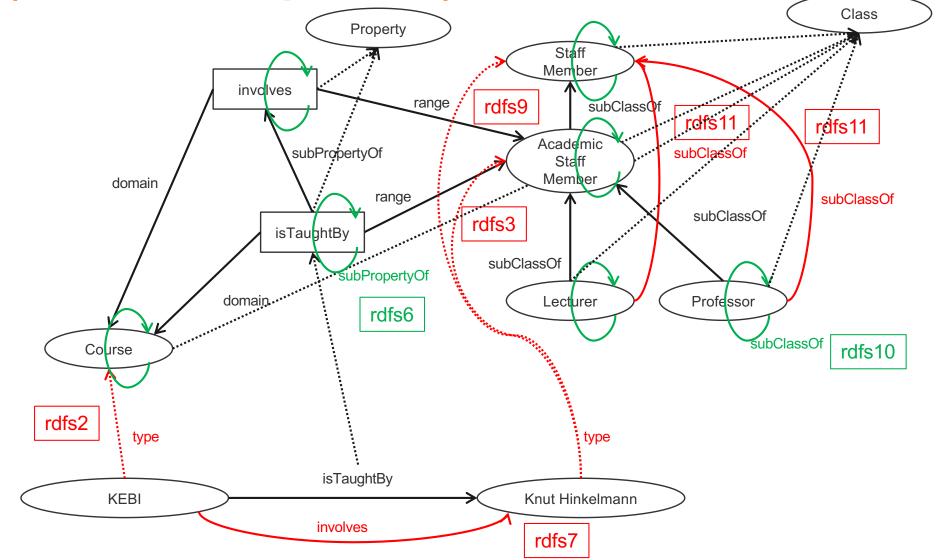


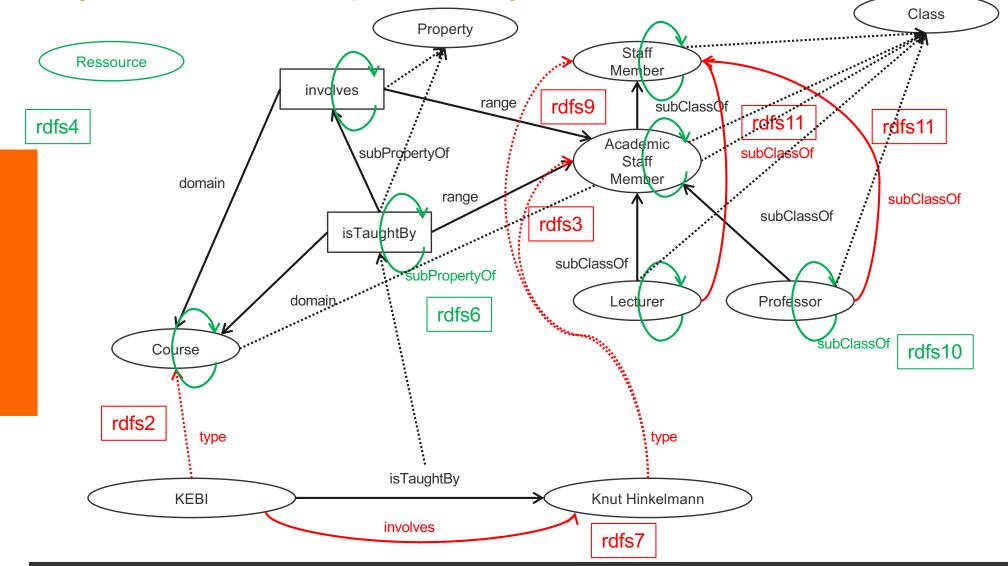


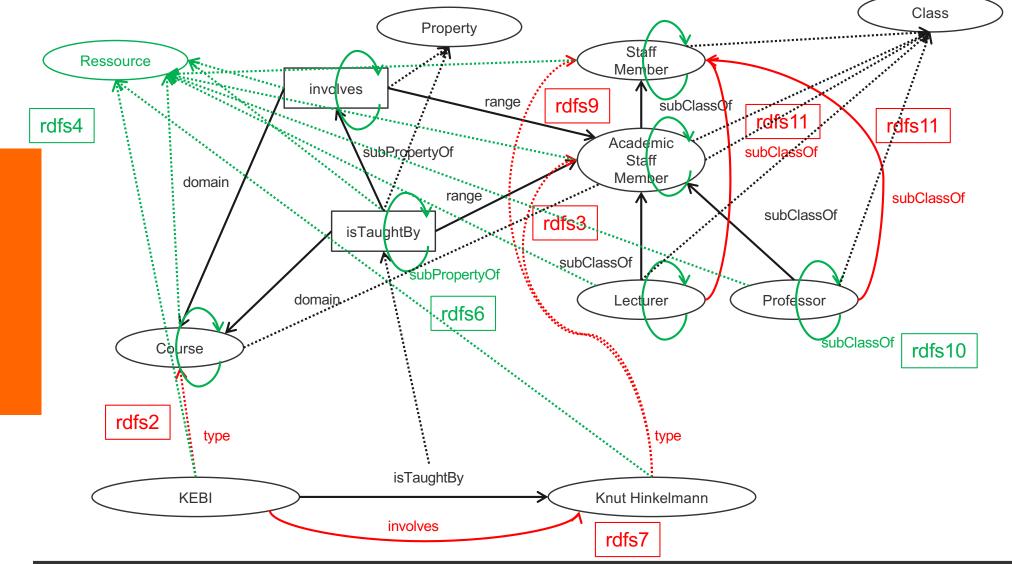


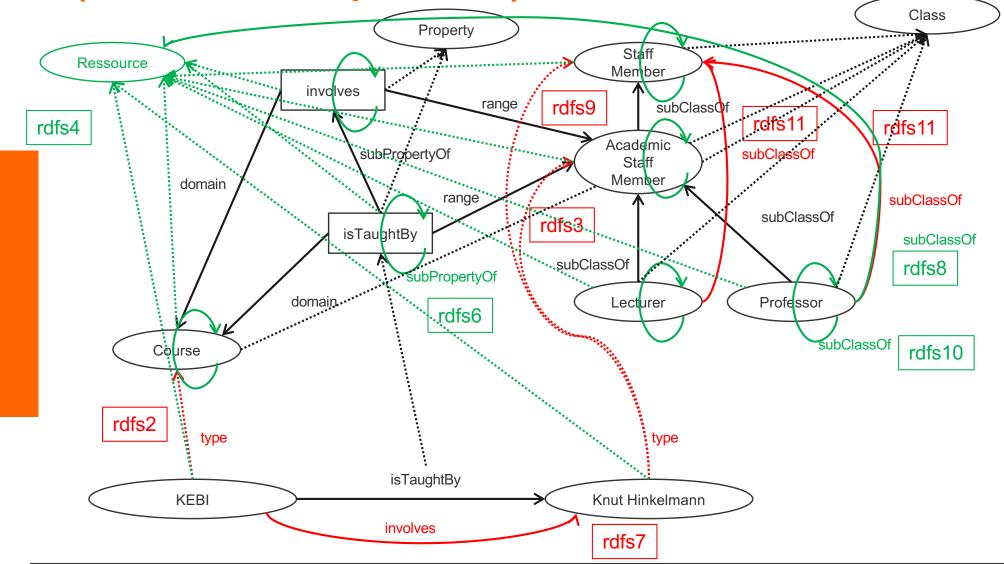












Summary

- RDF has a graph-based data model
- RDF has an XML-based syntax to support syntactic interoperability.
 - XML and RDF complement each other because RDF supports semantic interoperability
- RDF is domain-independent
- RDF Schema provides a mechanism for describing specific domains
- RDF Schema is a primitive ontology language
 - It offers certain modelling primitives with fixed meaning
- Key concepts of RDF Schema are class, subclass relations, property, subproperty relations, and domain and range restrictions
- There exist query languages for RDF and RDFS



GOOGLE'S KNOWLEDGE GRAPHS

schema.org

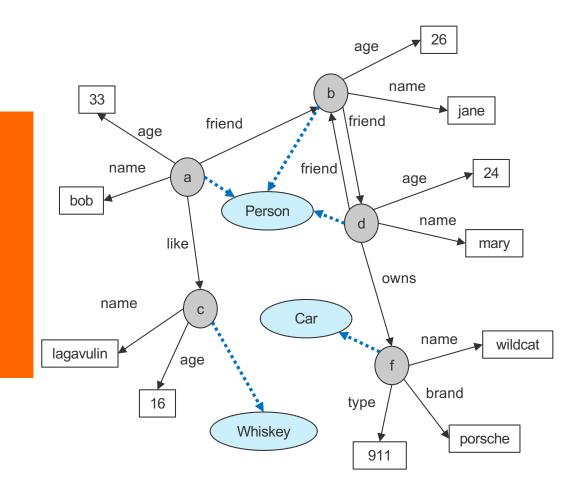
 $\mathbf{n} \boldsymbol{w}$

		schema.org	B	<u>ث</u> +
Schema.org	Documentation	Schemas	About	٩
Welcome to Schema.o	rg			
Schema.org is a collaborative structured data on the Intern				promote schemas for
Schema.org vocabulary can be used with many different encodings, including RDFa, Microdata and JSON-LD. These vocabularies cover entities, relationships between entities and actions, and can easily be extended through a well- documented extension model. Over 10 million sites use Schema.org to markup their web pages and email messages. Many applications from Google, Microsoft, Pinterest, Yandex and others already use these vocabularies to power rich, extensible experiences.				
Founded by Google, Microsoft process, using the public-sche		-		by an open community
A shared vocabulary makes it benefit for their efforts. It is i to provide a shared collection	n this spirit that the founde			•
We invite you to get started!				
View our blog at blog.schema	.org or see release history	for version 12.	0.	
V12.0 2021-03-08				Terms and conditions
				na.org [25.04.2022



SPARQL: A QUERY LANGUAGE

Example: Quering



name(a,bob). tr age(a,33). tr friend(a,b). tr like(a,c). tr name(b,jane). tr age(b,26). tr friend(b,d). tr

triple(a,name,bob).
triple(a,age,33).
triple(a,friend,b).
triple(a,like,c).
triple(b,name,jane).
triple(b,age,26).
triple(b,friend,d).

Formulate the following queries

Who has whom as friend?
 ?- friend(X,Y).
 ?- triple(X,friend,Y).
 SELECT ?X ?Y
 WHERE { ?X friend ?Y.}

Who are the friend-of-a-friend of whom?

?- friend(X,Y), friend(Y,Z).
?- triple(X,friend,Y), triple(Y,friend,Z).
SELECT ?X ?Z
WHERE { ?X friend ?Y. ?Y friend ?Z. }

Who has friends older than 25

SPARQL Query Syntax

SPARQL similar to select-from-where syntax (like SQL):

PREFIX: prefix information
 prefix

uni: <http://www.fhnw.ch/schema.rdfs#>

- SELECT: the entities (variables) you want to return select ?X ?Y ?A
- WHERE: the (sub)graph you want to get the information from where { ?X uni:friend ?Y. ?Y uni:age ?A.
- additional constraints on objects, using operators
 FILTER ?A > 25. }

SPARQL

- It provides facilities to:
 - Extract information in the form of URIs, blank nodes, plain and typed literals
 - Extract RDF subgraphs
 - Construct new RDF graphs based on information in the queried graphs

Feature

- Matching graph patterns
- Query terms based on Turtle syntax
- Terms delimited by "<>" are relative URI references
- Data description format Turtle

Query forms

SELECT

- returns all, or a subset of the variables bound in a query pattern match
- returned in a table
- formats : XML or RDF/XML

CONSTRUCT

- returns an RDF graph constructed by substituting variables in a set of
- triple templates

DESCRIBE

• returns an RDF graph that describes the resources found.

ASK

• returns whether a query pattern matches or not.



Query: "return all those which has friends older than 25 with the cities they contain, and their areacodes, if known"

select ?X ?Y ?A
where { ?X uni:friend ?Y. ?Y uni:age ?A.
FILTER ?A > 25}

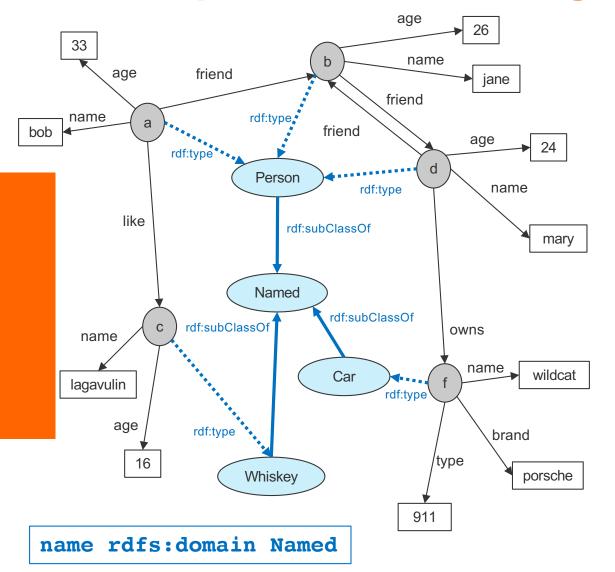
Result (table of bindings):

Х	Y	A
а	b	26
С	b	26

Schema Querying

- SPARQL has support for Schema querying
 - Class instances
 - Subclasses, Subproperties
 - etc.
- SPARQL "interprets" RDF(S) semantics
 - RDF and RDFS predicates explicitly mapped to their formal semantics
 - Transitivity of subClassOf property, inheritance of class instances, etc.
 - So it is not just querying the data graph (but the graph which is computed virtually with the entailment rules)

Example: Schema Quering



Formulate the following queries

Who are Persons?

?- triple(X,rdf:type,Person). SELECT ?X WHERE { ?X rdf:type Person.}

Which are named items?

?- triple(X,rdf:type,Named). SELECT ?X WHERE { ?X rdf:type Named.}

What are the subclasses of Named?

SELECT ?X WHERE { ?X rdfs:subClassOf Named.}