

ArchiMate - The Open Group Standard

Barbara Re

What is ArchiMate?



- ArchiMate is a modelling technique ("language") for describing enterprise architectures
- It presents a clear set of concepts within and relationships between architecture domains, and offers a simple and uniform structure for describing the contents of these domains
- ArchiMate offers a common language for describing the construction and operation of business processes, organizational structures, information flows, IT systems, and technical infrastructure
- This insight helps the different stakeholders to design, assess, and communicate the consequences of decisions and changes within and between these business domains

UNICAM Università di Camerino 1336

What ArchiMate provides

- A language with concepts to describe architectures
- A **framework** to organize these concepts
- A graphical notation for these concepts
- A vision on visualizations for different stakeholders
- An open standard maintained by the Open Group
- Why a new version of ArchiMate (i.e. why ArchiMate 3.o)?
- Increasing demand for relating EA to business strategy
- Technology applications that mix IT and physical world
- Usage in new domains, e.g. manufacturing, logistics
- Improved consistency and comprehensibility
- Improved alignment between ArchiMate and TOGAF

ArchiMate® 3.0.1 Specification, an Open Group Standard

Description and Example are taken from

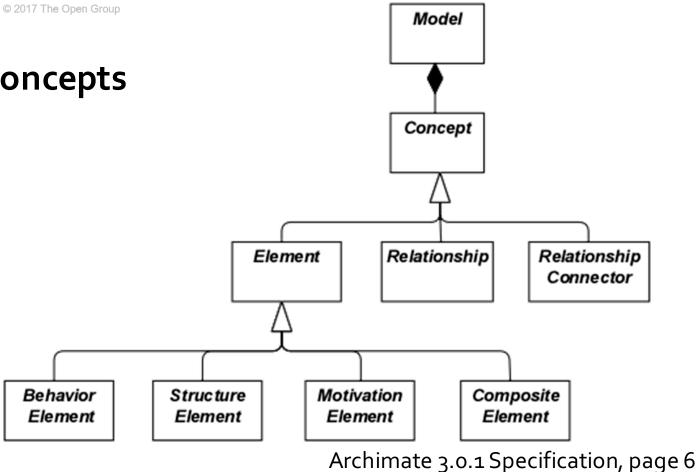


http://pubs.opengroup.org/architecture/archimate3-doc/toc.html



Top-level hierarchical structure of the language

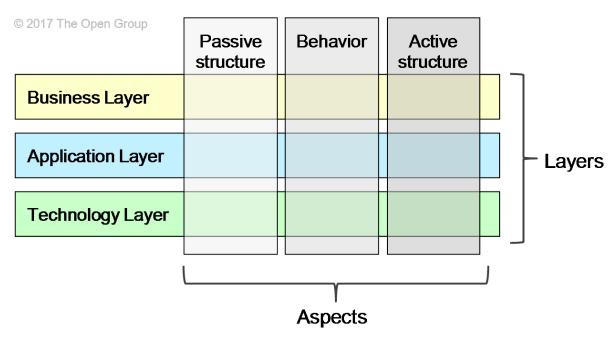
- A model is a collection of concepts
- A concept is either
 - an element
 - a behavior element
 - a structure element
 - a motivation element
 - a composite element
 - a relationship



The Business Layer depicts business services offered to customers, which are realized in

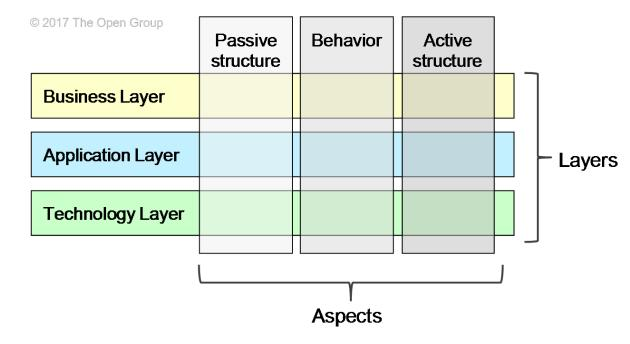
Three layers

- the organization by business processes performed by business actors
- The Application Layer depicts application services that support the business, and the applications that realize them
- The Technology Layer depicts technology services such as processing, storage, and communication services needed to run the applications, and the computer and communication hardware and system software that realize those services



Three aspects

- The Active Structure Aspect, which represents the structural elements (the business actors, application components, and devices that display actual behavior; i.e., the "subjects" of activity)
- The Behavior Aspect, which represents the behavior (processes, functions, events, and services) performed by the actors. <u>Structural elements are</u> <u>assigned to behavioral elements, to show who or</u> <u>what displays the behavior</u>
- The Passive Structure Aspect, which represents the objects on which behavior is performed. <u>These are usually information objects in the Business Layer and data objects in the Application Layer, but they may also be used to represent physical objects</u>

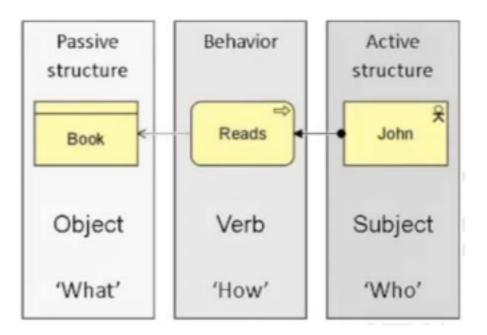




Università di Camerino 1336

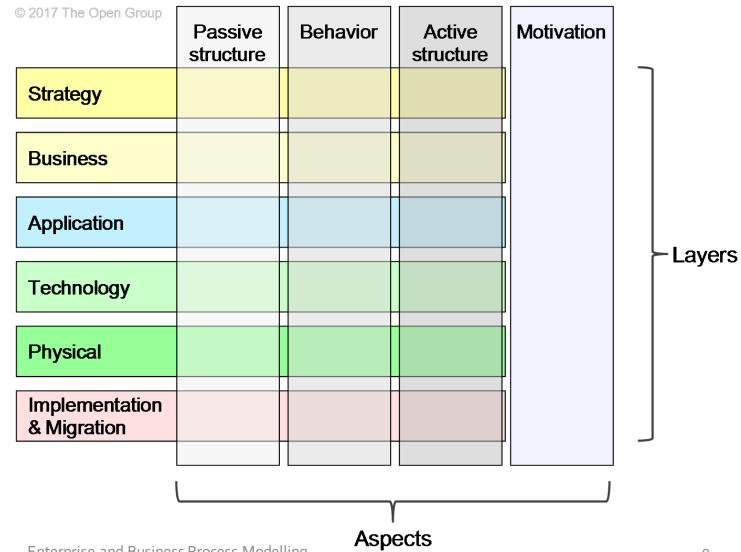
Core Aspects in ArchiMate 3

Aspects correspond to a Subject-Verb-Object of sentences:





Full framework



Enterprise and Business Process Modelling

10

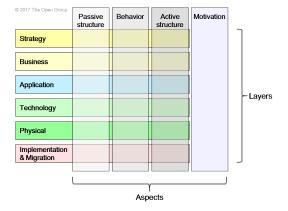
Full framework

Strategy Layer

- (Capability, Resource, Course of Action)
- An ability that an active structure element, such as an organization, person, or system, possesses. An approach or plan for configuring some capabilities and resources of the enterprise, undertaken to achieve a goal. An asset owned or controlled by an individual or organization

Physical Layer

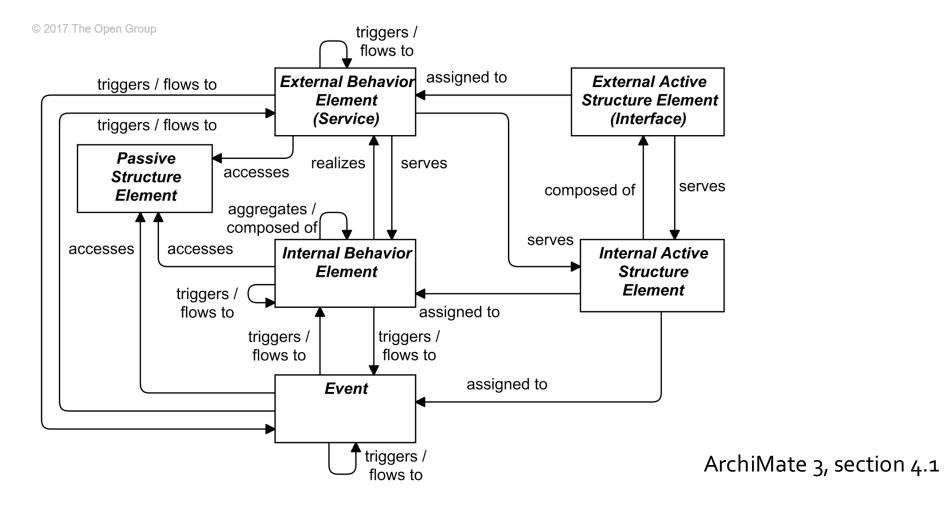
- (Equipment, Facility, Distribution network, Material)
- An overview of the physical elements and their relationships, derived from the ArchiMate Technology layer
- Implementation & Migration Layer
 - (Work package, Deliverable, Implementation event, Plateau, Gap)
 - Focusing on the actual implementation of an EA and the migration process with work packages and dependencies.







Generic metamodel



Active structure elements



- An internal active structure element represents an entity that is capable of performing behavior
- An external active structure element, called an interface, represents a point of access where one or more services are provided to the environment



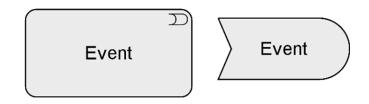
Behavior elements



- An internal behavior element represents a unit of activity performed by one or more active structure elements.
- An external behavior element, called a service, represents an explicitly defined exposed behavior.

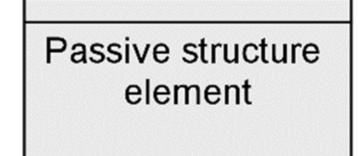


• An event is a behavior element that denotes a state change.



Passive structure elements

- Passive structure elements can be accessed by behavior elements
- A passive structure element is a structural element that cannot perform behavior. Active structure elements can perform behavior on passive structure elements
- Passive structure elements are often information or data objects, but they can also represent physical objects

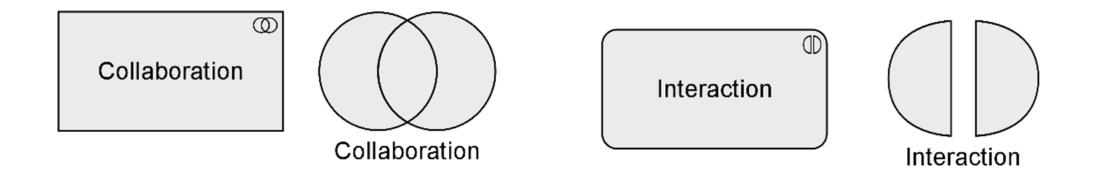






Generic collaboration and interaction notation

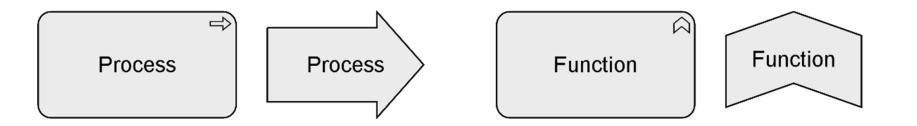
- A collaboration is an aggregate of two or more active structure elements, working together to perform some collective behavior
- An interaction is a unit of collective behavior performed by (a collaboration of) two or more active structure elements





Generic process and function notation

- A process represents a sequence of behaviors that achieves a specific outcome
- A function represents a collection of behavior based on specific criteria, such as required resources, competences, or location



Motivation elements

- Several motivation elements are included in the language: stakeholder, value, meaning, driver, assessment, goal, outcome, principle, and requirement, which in turn has constraint as a subtype
- A motivation element is an element that provides the context of or reason behind the architecture of an enterprise



Active Structure

Element

Stakeholder

Motivation

Element

Value

Meaning

Driver

Assessment

Goal

Outcome

Principle

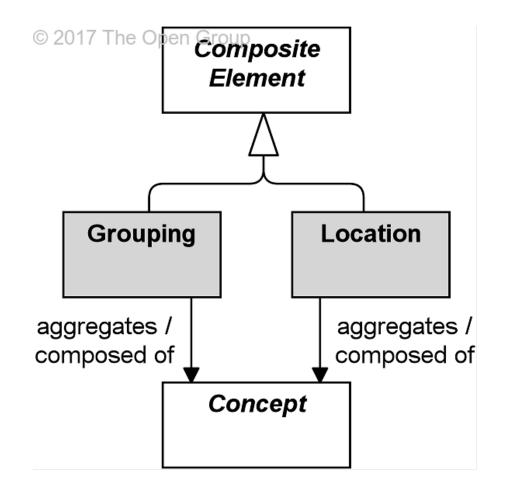
Requirement



Constraint

Composite elements

- Composite elements consist of other concepts, possibly from multiple aspects or layers of the language.
- Grouping and location are generic composite elements
- Composite elements can themselves aggregate or compose other composite elements.

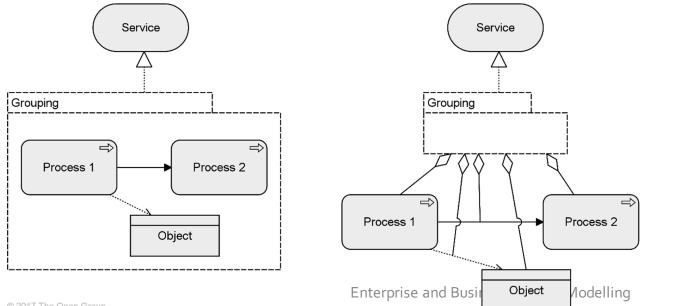


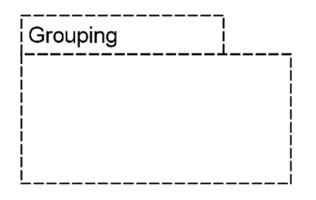
Grouping



The grouping element aggregates or composes concepts that belong together based on some common characteristic.

In Example, the Grouping element is used to aggregate a conglomerate of two processes and an object that together realize a service (both with nesting and explicitly drawn aggregation relationships).





Enterprise and Business Process Modelling

20

Location

- A location is a place or position where structure elements can be located or behavior can be performed.
- The location element is used to model the places where (active and passive) structure elements such as business actors, application components, and devices are located.
- This is modeled by means of an aggregation relationship from a location to structure element.
- A location can also aggregate a behavior element, to indicate where the behavior is performed.
- This element corresponds to the "Where" column of the Zachman framework

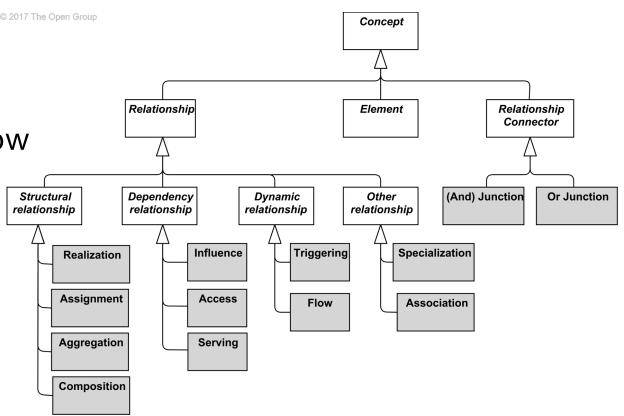




Enterprise and Business Process Modelling

Relationships

- Structural relationships, which model the static construction or composition of concepts of the same or different types
- Dependency relationships, which model how elements are used to support other elements
- Dynamic relationships, which are used to model behavioral dependencies between elements
- Other relationships, which do not fall into one of the above categories

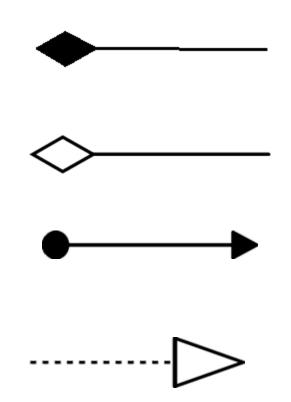





Structural Relationships

UNICAM Università di Camerino 1336

- The composition relationship indicates that an element consists of one or more other concepts.
- The aggregation relationship indicates that an element groups a number of other concepts.
- The assignment relationship expresses the allocation of responsibility, performance of behavior, or execution.
- The realization relationship indicates that an entity plays a critical role in the creation, achievement, sustenance, or operation of a more abstract entity.

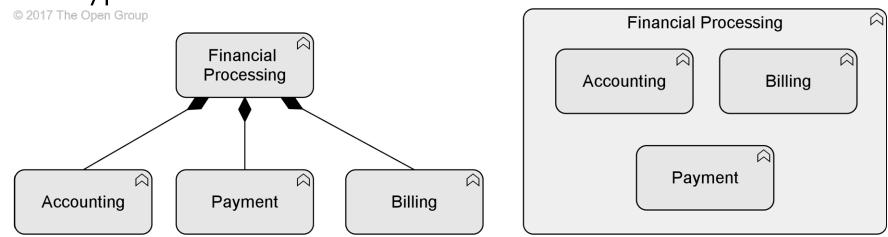


Composition relationship






- The composition relationship indicates that an element consists of one or more other concepts.
- A composition relationship is always allowed between two instances of the same element type



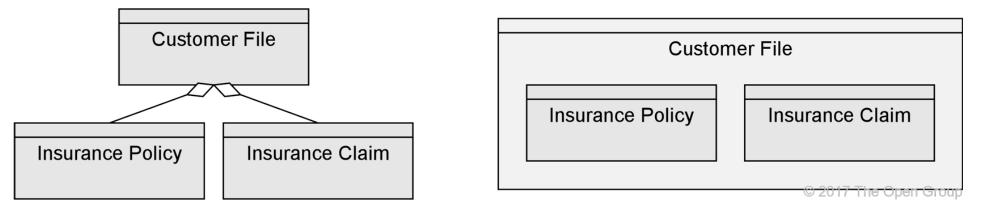
Example shows the two ways to express that the Financial Processing function is composed of three sub-functions.



Aggregation relationship



- The aggregation relationship indicates that an element groups a number of other concepts (and they are different!!!)
- An aggregation relationship is always allowed between two instances of the same element type



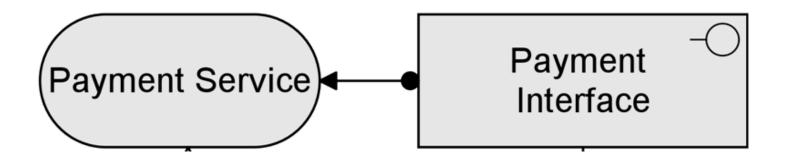
Example shows two ways to express that the Customer File aggregates an Insurance Policy and Insurance Claim.



Assignment relationship



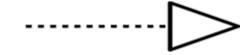
The assignment relationship expresses the allocation of responsibility, performance of behavior, or execution

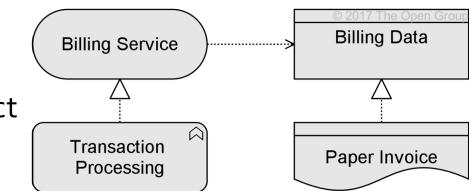


The Payment Interface is assigned to the Payment Service.

Realization relationship

- The realization relationship indicates that an entity plays a critical role in the creation, achievement, sustenance, or operation of a more abstract entity
- The realization relationship indicates that more abstract entities ("what" or "logical") are realized by means of more tangible entities ("how" or "physical").
- The realization relationship is used to model run-time realization
 - E.g., that a business process realizes a business service
 - E.g., that a data object realizes a business object
 - E.g., an artifact realizes an application component
 - E.g., a core element realizes a motivation element





Example illustrates two ways to use the realization relationship.

A Transaction Processing function realizes a Billing Service

The Billing Data object is realized by the representation Paper Invoice.

Dependency relationships

The serving relationship represents a control dependency, denoted by a solid line.

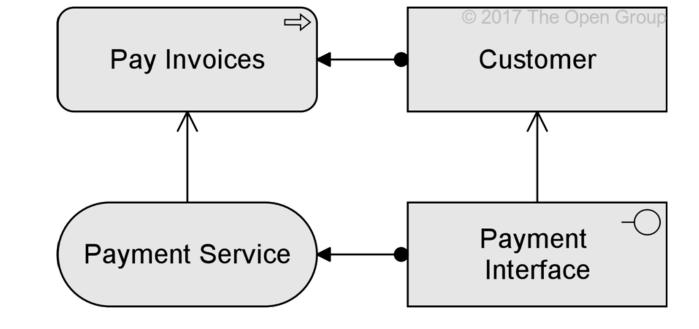
 The access relationship represents a data dependency, denoted by a dashed line.

The *influence* relationship is the weakest type of dependency, used to model how motivation elements are influenced by other elements.

Serving

The serving relationship models that an element provides its functionality to another element

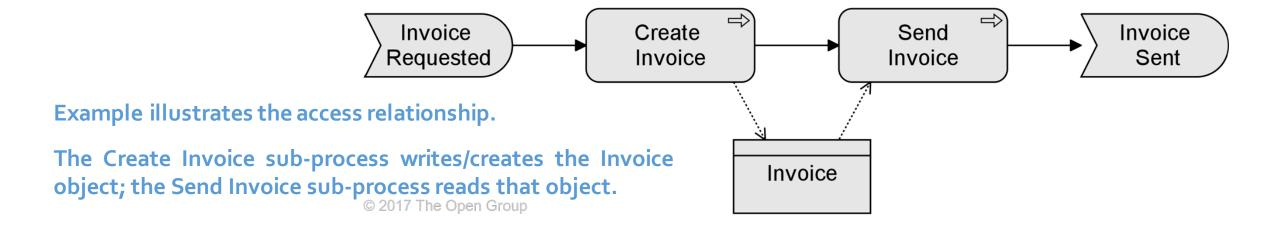
Example illustrates the serving relationship. The Payment Interface serves the Customer, while the Payment Service serves the Pay Invoices process of that customer.





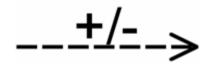


The access relationship models the ability of behavior and active structure elements to observe or act upon passive structure elements



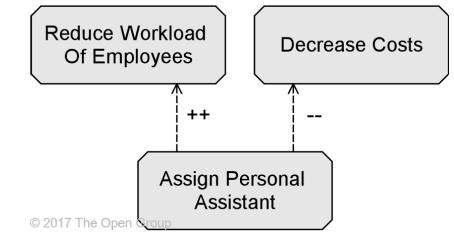
Influence





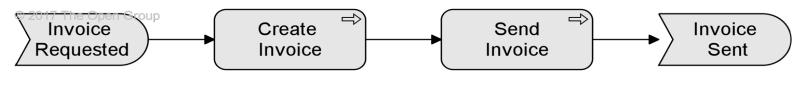
- The influence relationship models that an element affects the implementation or achievement of some motivation element
- The influence relationship is used to describe that some architectural element influences achievement or implementation of a motivation element, such as a goal or a principle

Example illustrates the use of the influence relationship to model the different effects of the same motivation element, Assign Personal Assistant. This has a strongly positive influence on Reduce Workload Of Employees, but a strongly negative influence on Decrease Costs.

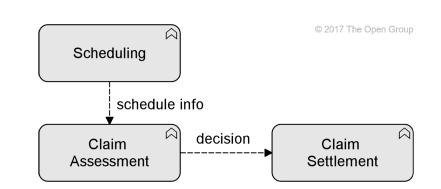


Dynamic Relationships

- The triggering relationship describes a temporal or causal relationship between elements.
- The flow relationship represents transfer from one element to another.



Example illustrates that triggering relationships are mostly used to model causal dependencies between (sub-)processes and/or events.




Example shows a Claim Assessment function, which forwards decisions about the claims to the Claim Settlement function. In order to determine the order in which the claims should be assessed, Claim Assessment makes use of schedule information received from the Scheduling function.



Other Relationships

- The specialization relationship indicates that an element is a particular kind of another element
- An association relationship models an unspecified relationship, or one that is not represented by another ArchiMate relationship
- A junction is used to connect relationships of the same type



O Or Junction

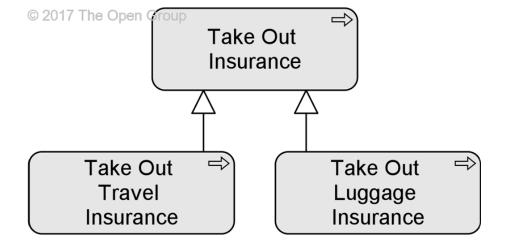
(And) Junction



Specialization

- The specialization relationship indicates that an element is a particular kind of another element.
- A specialization relationship is always allowed between two instances of the same element.

Example illustrates the use of the specialization relationship for a process. In this case the Take Out Travel Insurance and Take Out Luggage Insurance processes are a specialization of a more generic Take Out Insurance process.



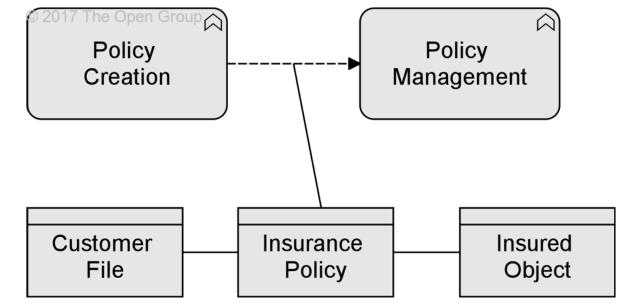


Association



- An association relationship models an unspecified relationship, or one that is not represented by another ArchiMate relationship.
- An association relationship is always allowed between two elements, or between a relationship and an element.

Example 12 illustrates a number of uses of the association relationship. It also shows an example of an association between a flow relationship and a passive structure element, to indicate the kind of information that is communicated between the two functions.



Junction





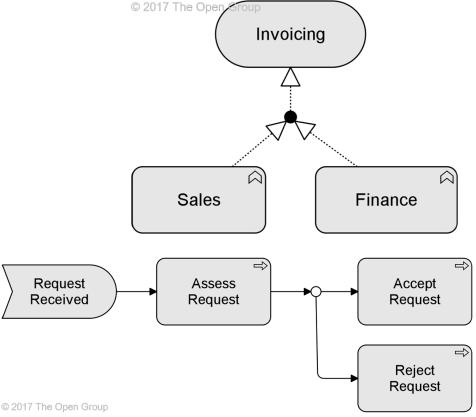
Or Junction



• A junction is used to connect relationships of the same type.

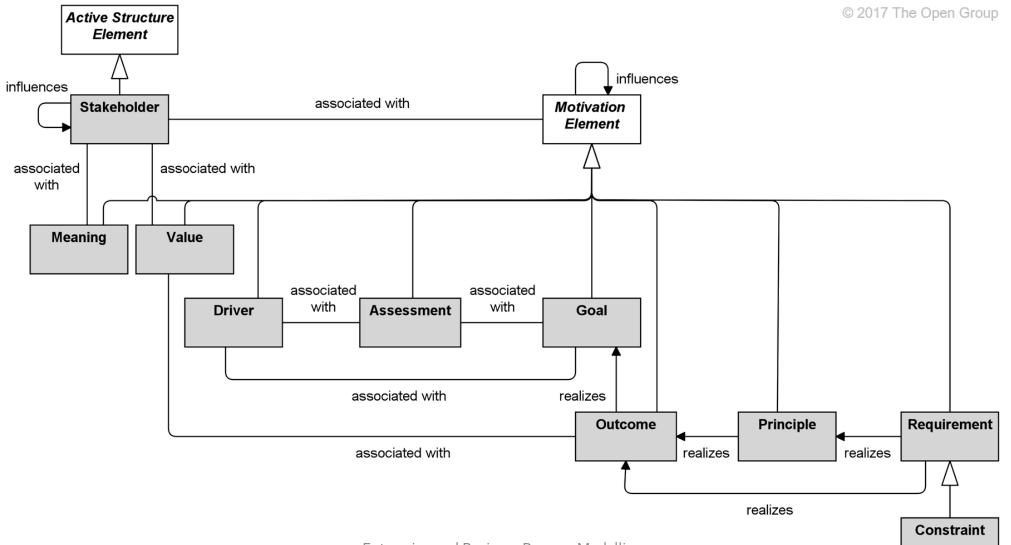
In Example, the junction in the model is used to denote that the Sales and Finance functions together realize the Invoicing service.

In Example, the or junction is used to denote a choice: process Assess Request triggers either Accept Request or Reject Request. (The usual interpretation of two separate triggering relations, one from Assess Request to Accept Request and one from Assess Request to Reject Request, is that Assess Request triggers both of the other processes.)



Motivation Elements

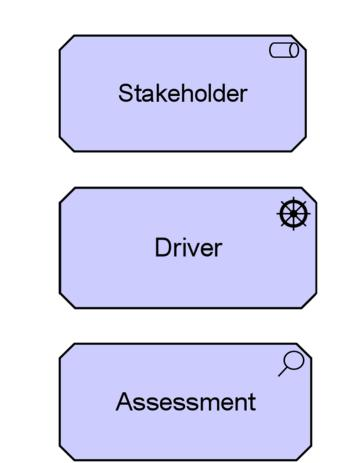




Enterprise and Business Process Modelling

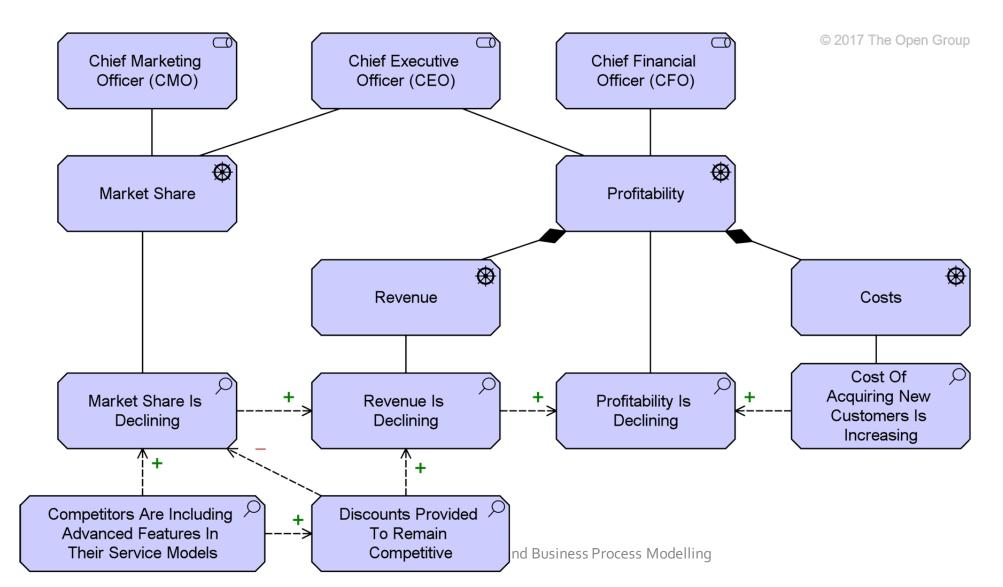
Motivation Elements (part 1)

- A stakeholder is the role of an individual, team, or organization (or classes thereof) that represents their interests in the outcome of the architecture
- A driver represents an external or internal condition that motivates an organization to define its goals and implement the changes necessary to achieve them
- An assessment represents the result of an analysis of the state of affairs of the enterprise with respect to some driver





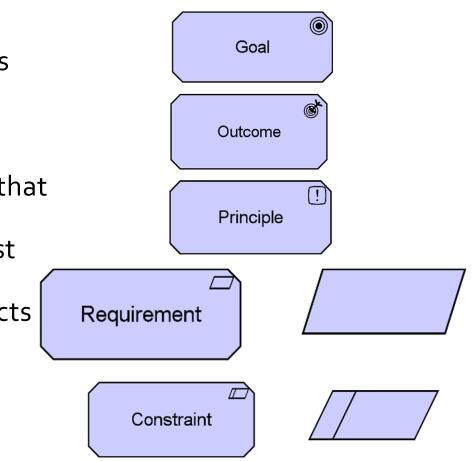
Example - Stakeholder, Driver, and Assessment

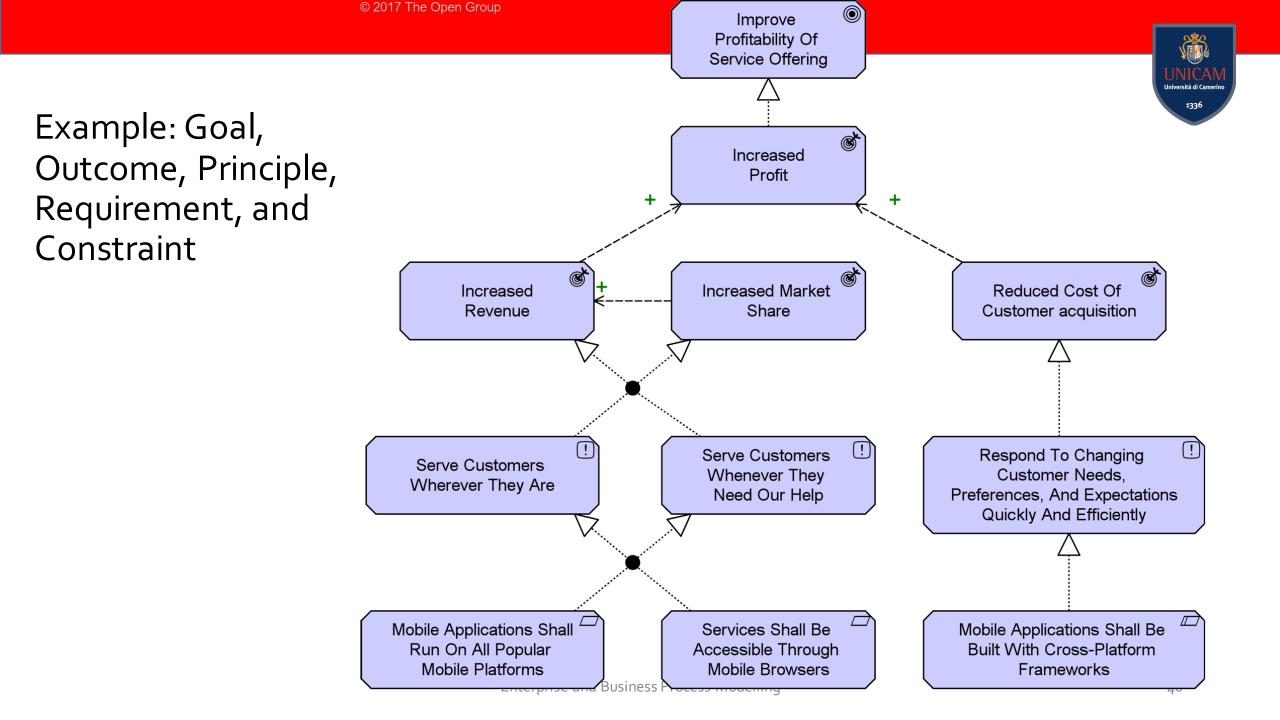




Motivation Elements (part 2)

- A goal represents a high-level statement of intent, direction, or desired end state for an organization and its stakeholders
- An outcome represents an end result that has been achieved
- A **principle** represents a qualitative statement of intent that should be met by the architecture
- A requirement represents a statement of need that must be met by the architecture
- A constraint represents a factor that prevents or obstructs the realization of goals.

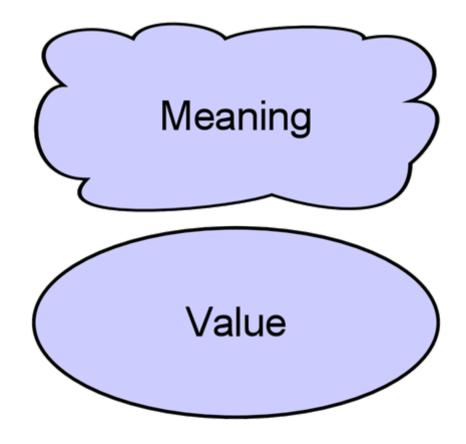






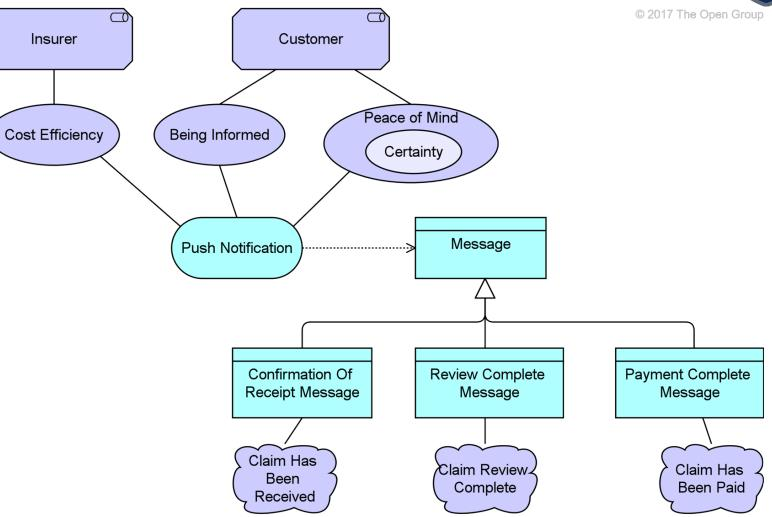
Motivation Elements (part 3)

- Meaning represents the knowledge or expertise present in, or the interpretation given to, a core element in a particular context
- Value represents the relative worth, utility, or importance of a core element or an outcome





Example mining and value



Motivation Viewpoints



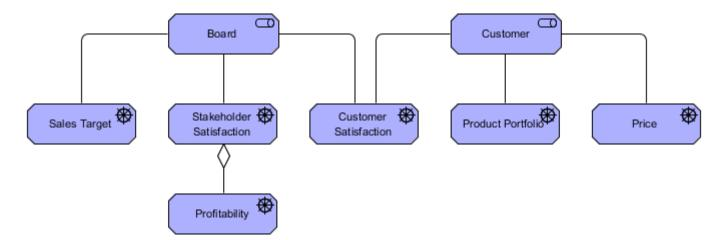
The ArchiMate motivation viewpoints defined a set of example viewpoints for modeling the motivational aspects of an enterprise architecture

- <u>Stakeholder Viewpoint</u> is used to model the stakeholders, drivers of changes (both internal and external), and the assessments of these drivers, in terms of <u>SWOT</u>.
- <u>Goal Realization Viewpoint</u> models the refinement of high level goals into more specific goals, and the refinement of these specific goals further into requirements or constraints.
- <u>Requirements Realization Viewpoint</u> shows the realization of requirements by core elements such as business actors, business services, business processes, application services, application components, etc.
- <u>Motivation viewpoint</u> can be used to present a complete or partial overview of the motivation aspect by relating stakeholders, their primary goals, the principles that are applied, and the main requirements on services, processes, applications, and objects

Stakeholder Viewpoint

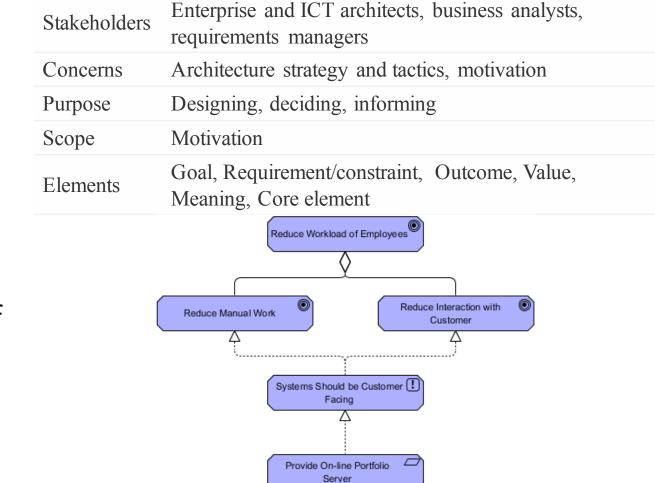
- <u>Stakeholder Viewpoint</u> is used to model the stakeholders, drivers of changes (both internal and external), and the assessments of these drivers, in terms of <u>SWOT</u>.
- It may also be used to model the links to the initial goals that address these concerns and assessments. These goals form the basis for the requirements engineering process, including goal refinement, contribution and conflict analysis, and the derivation of requirements that realize the goals.

Stakeholders	Stakeholders, business managers, enterprise and ICT architects, business analysts, requirements managers
Concerns	Architecture mission, strategy and tactics, motivation
Purpose	Designing, deciding
Scope	Motivation
Elements	Goal, Principle, Requirement, Constraint, Outcome



Goal Realization Viewpoint

- <u>Goal Realization Viewpoint</u> models the refinement of high level goals into more specific goals, and the refinement of these specific goals further into requirements or constraints.
- The refinement of goals into subgoals is modeled using the aggregation, while the refinement of goals into requirements is modeled using the realization





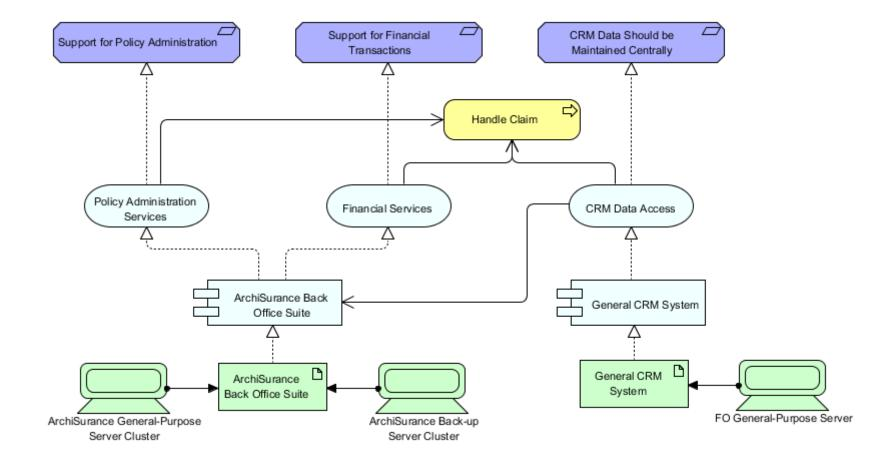
Requirements Realization Viewpoint

Requirements Realization Viewpoint shows the realization of requirements by core elements such as business actors, business services, business processes, application services, application components, etc. Typically, the requirements result from the goal refinement viewpoint

Stakeholders	Enterprise and ICT architects, business analysts, requirements managers
Concerns	Architecture strategy and tactics, motivation
Purpose	Designing, deciding, informing
Scope	Motivation
Elements	Goal, Requirement/constraint, Outcome, Value, Meaning, Core element



Requirements Realization Viewpoint Example



Motivation Viewpoint

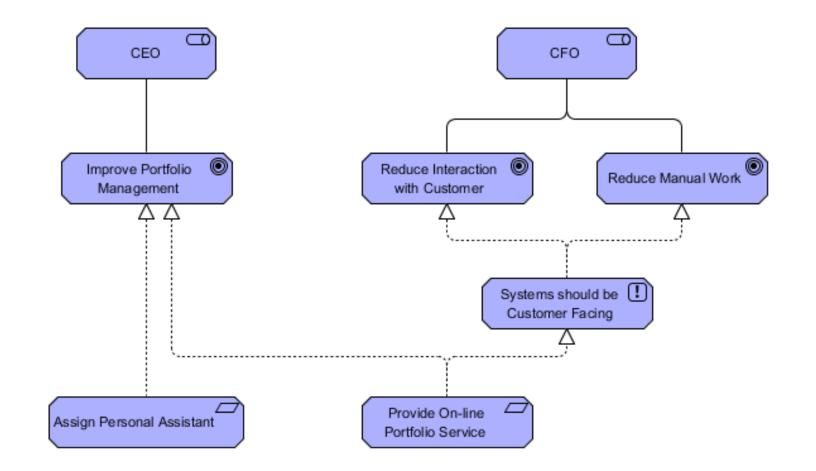


The motivation viewpoint can be used to present a complete or partial overview of the motivation aspect by relating stakeholders, their primary goals, the principles that are applied, and the main requirements on services, processes, applications, and objects.

Stakeholders	Enterprise and ICT architects, business analysts, requirements managers
Concerns	Architecture strategy and tactics, motivation
Purpose	Designing, deciding, informing
Scope	Motivation
Elements	Stakeholder, Driver, Assessment, Goal, Principle, Requirement, Constraint, Outcome, Value, Meaning

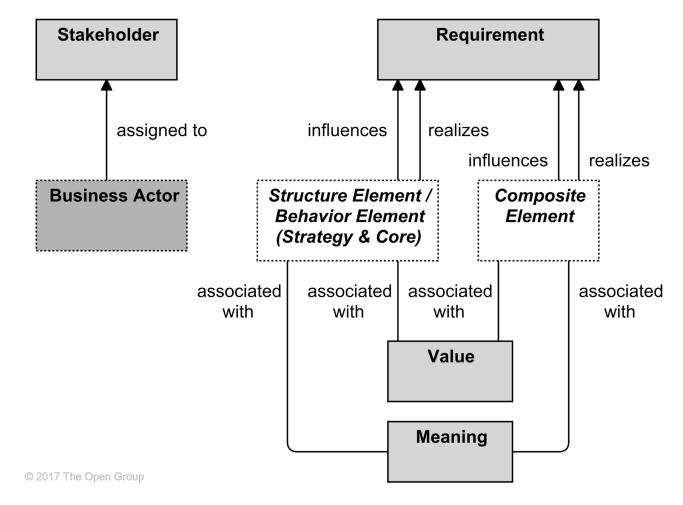


Motivation Viewpoint Example





Relationships with Core Elements



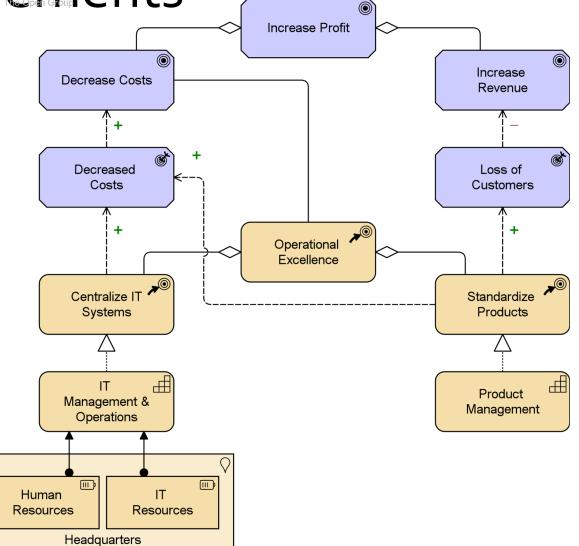


Strategy Elements

Element	Description	Notation
Resource	An asset owned or controlled by an individual or organization.	esource
Capability	An ability that an active structure element, such as an organization, person, or system, possesses.	Capability
Course of action	An approach or plan for configuring some capabilities and resources of the enterprise, undertaken to achieve a goal.	Course of 🔎

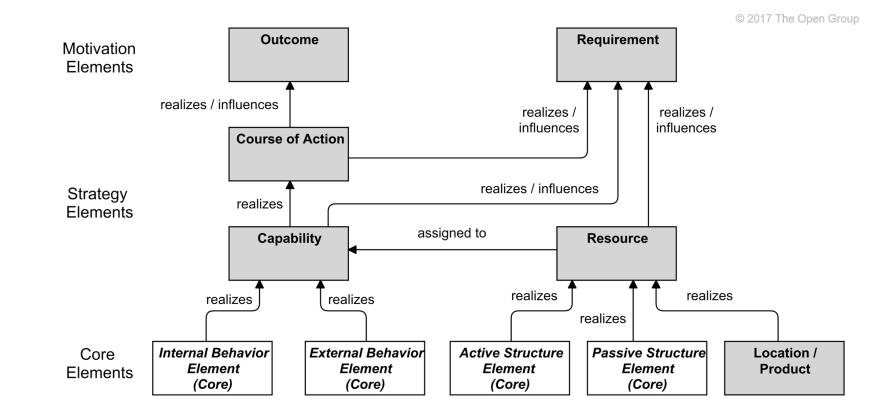


Example Strategy Elements



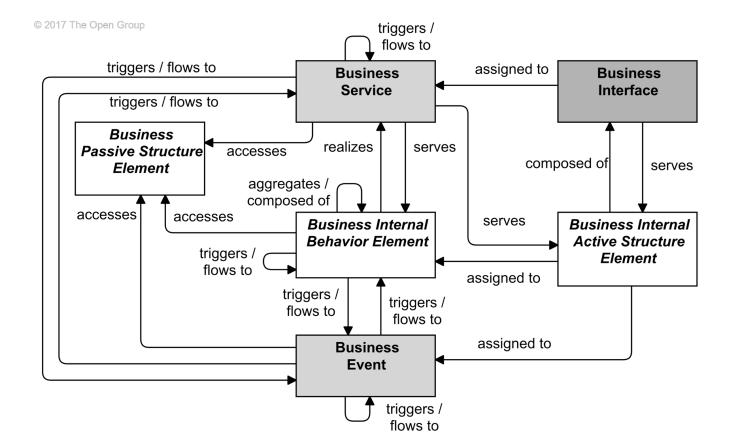


Relationships with Motivation and Core Elements



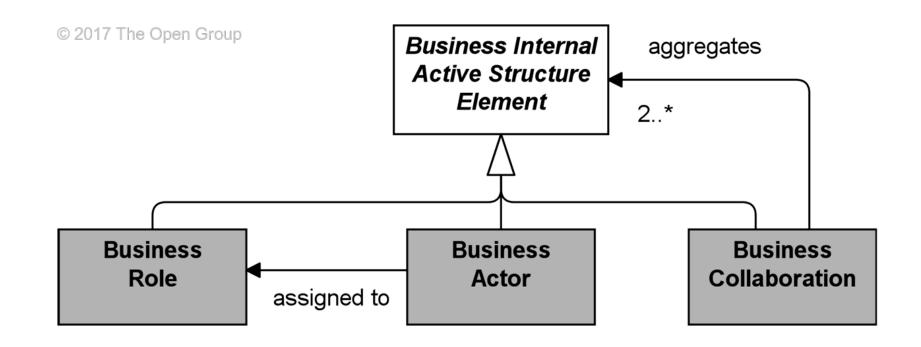


Business Layer Metamodel



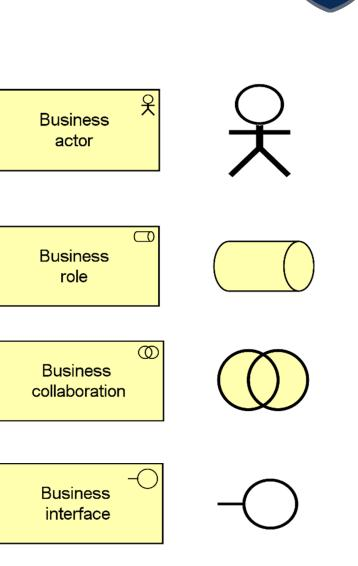
Active Structure Elements





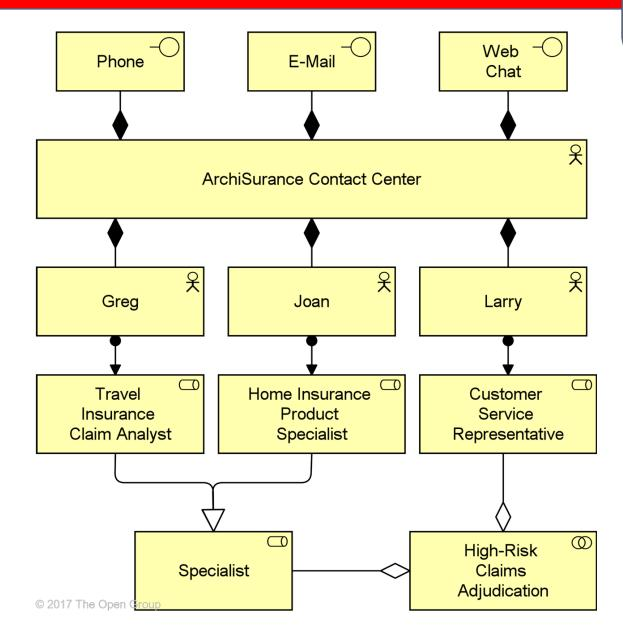
Active Structure Elements

- A business actor is a business entity that is capable of performing behavior
- A business role is the responsibility for performing specific behavior, to which an actor can be assigned, or the part an actor plays in a particular action or event
- A business collaboration is an aggregate of two or more business internal active structure elements that work together to perform collective behavior
- A business interface is a point of access where a business service is made available to the environment



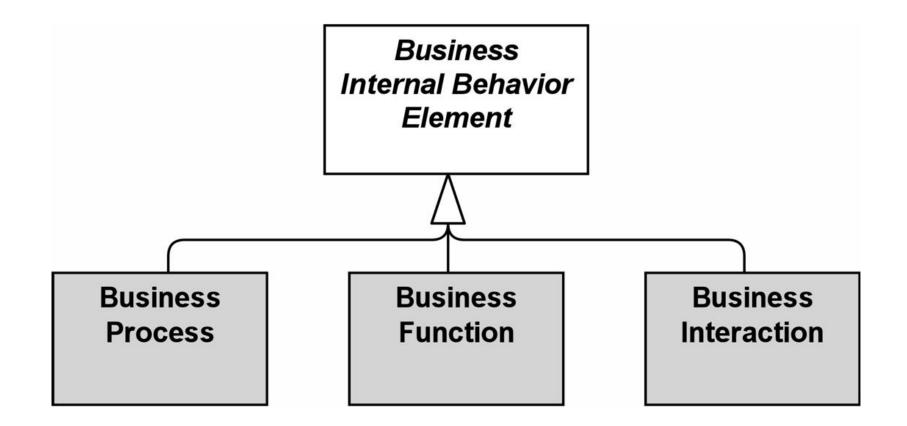
UNICAM Università di Camerino 1336

Example Active Structure Elements





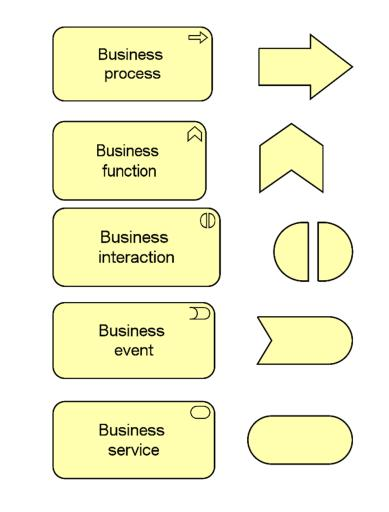
Business Internal Behavior Elements

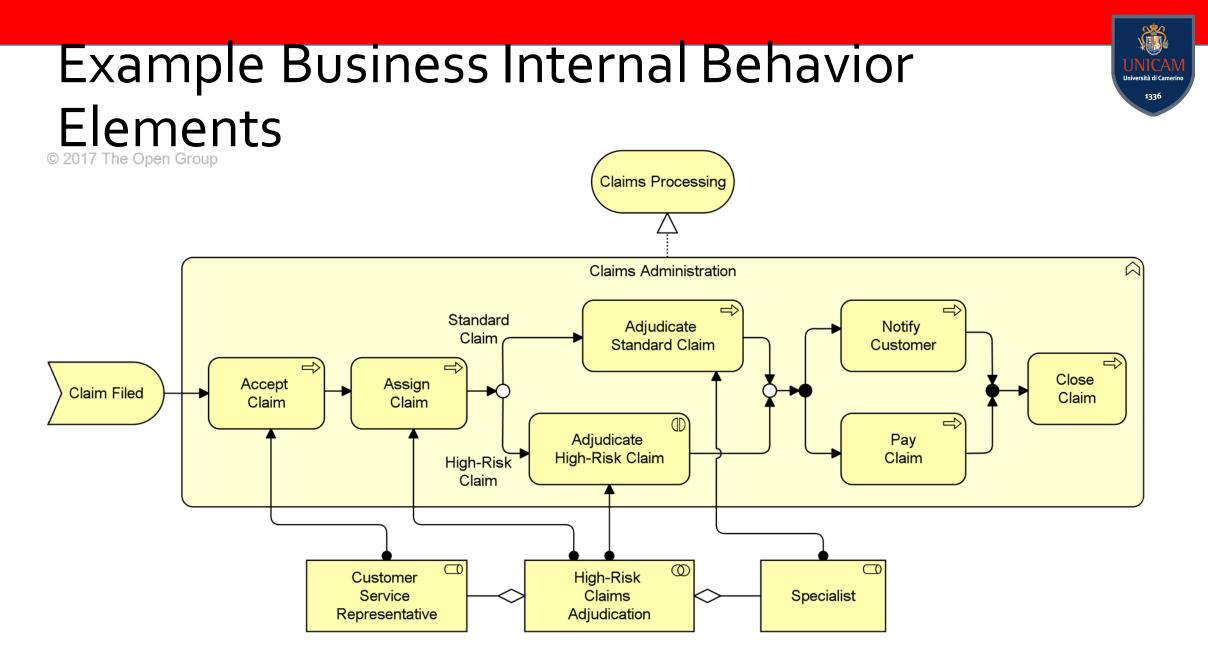




Business Internal Behavior Elements

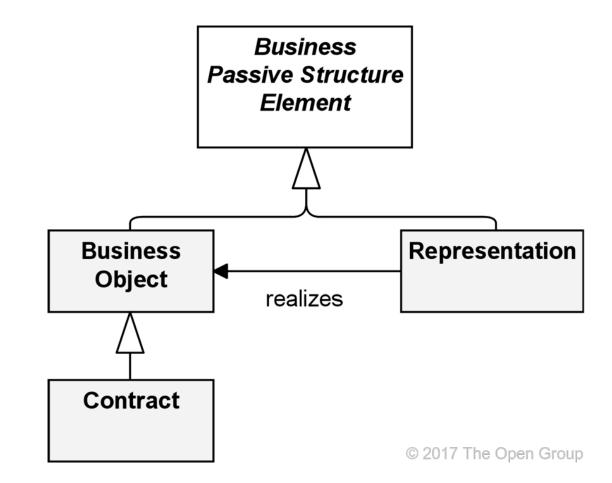
- A business process represents a sequence of business behaviors that achieves a specific outcome such as a defined set of products or business services.
- A business function is a collection of business behavior based on a chosen set of criteria (typically required business resources and/or competencies), closely aligned to an organization, but not necessarily explicitly governed by the organization.
- A business interaction is a unit of collective business behavior performed by (a collaboration of) two or more business roles.
- A business event is a business behavior element that denotes an organizational state change. It may originate from and be resolved inside or outside the organization.
- A **business service** represents an explicitly defined exposed business behavior.





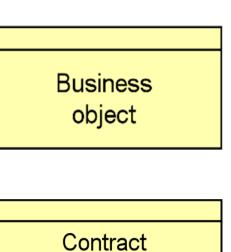


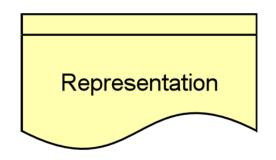
Passive structure aspect

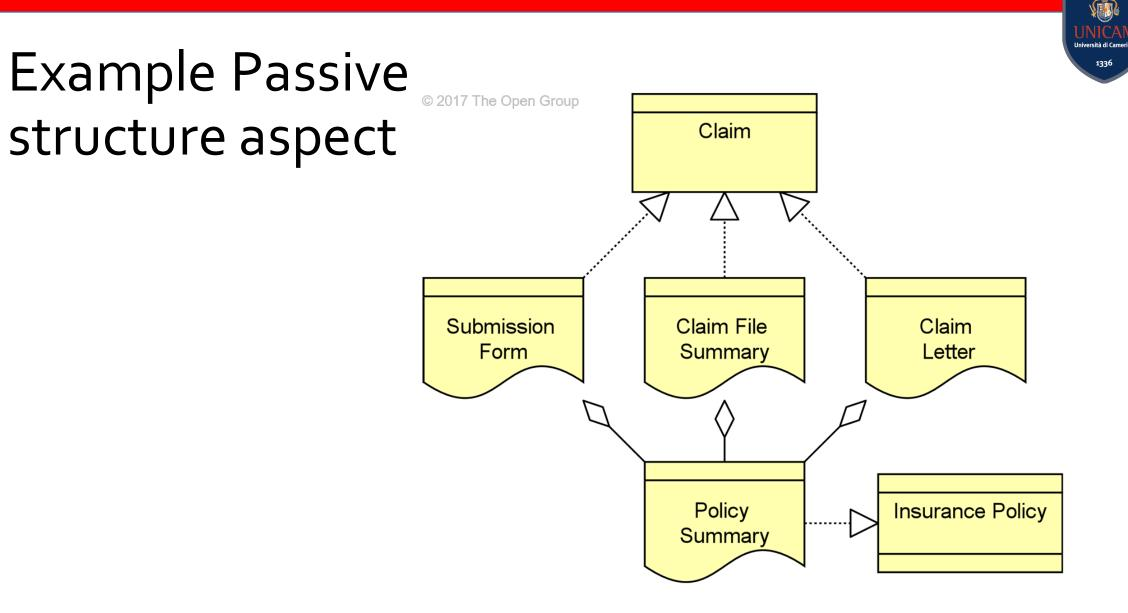


Passive structure aspect

- A business object represents a concept used within a particular business domain
- A contract represents a formal or informal specification of an agreement between a provider and a consumer that specifies the rights and obligations associated with a product and establishes functional and non-functional parameters for interaction
- A representation represents a perceptible form of the information carried by a business object

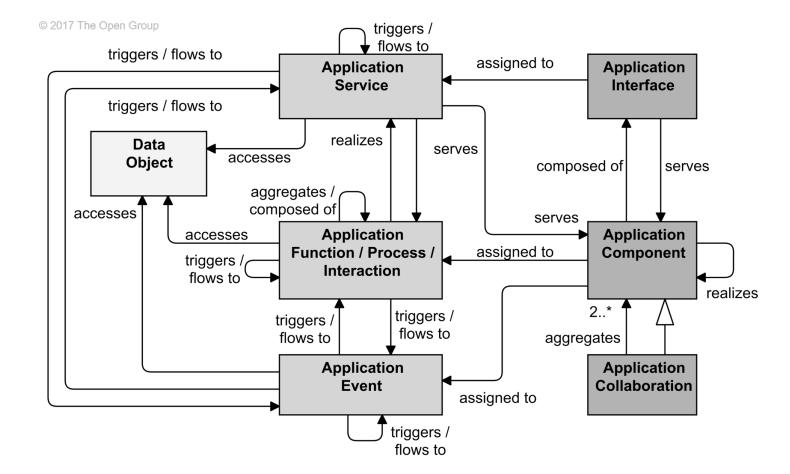








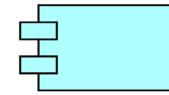
Application Layer Metamodel

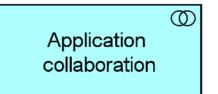


Active Structure Elements

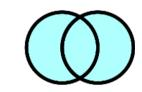
- An application component represents an encapsulation of application functionality aligned to implementation structure, which is modular and replaceable. It encapsulates its behavior and data, exposes services, and makes them available through interfaces
- An application collaboration represents an aggregate of two or more application components that work together to perform collective application behavior
- An application interface represents a point of access where application services are made available to a user, another application component, or a node

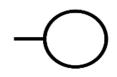






Application interface



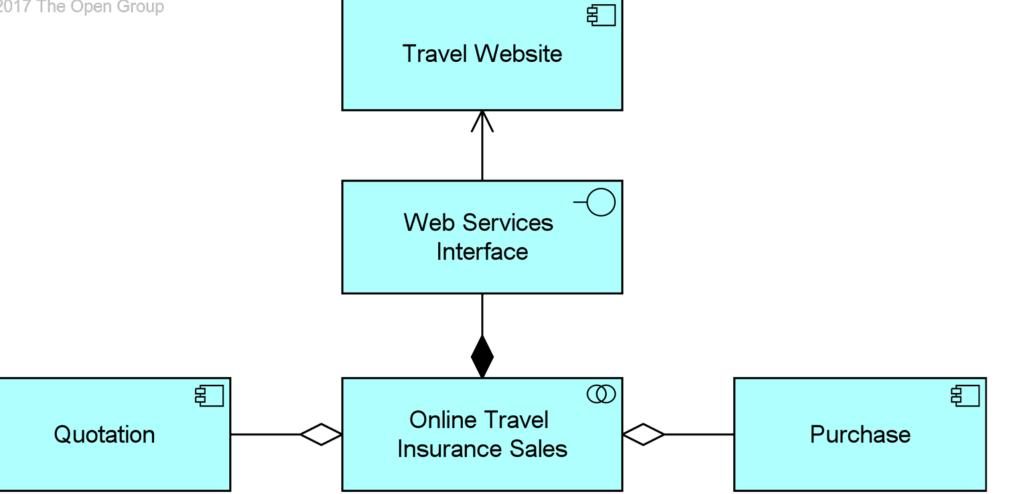






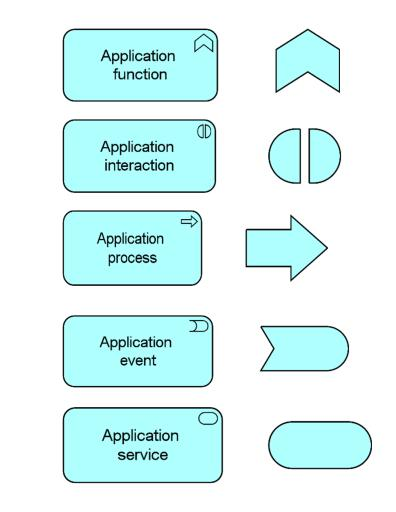
Example - Active Structure Elements

© 2017 The Open Group

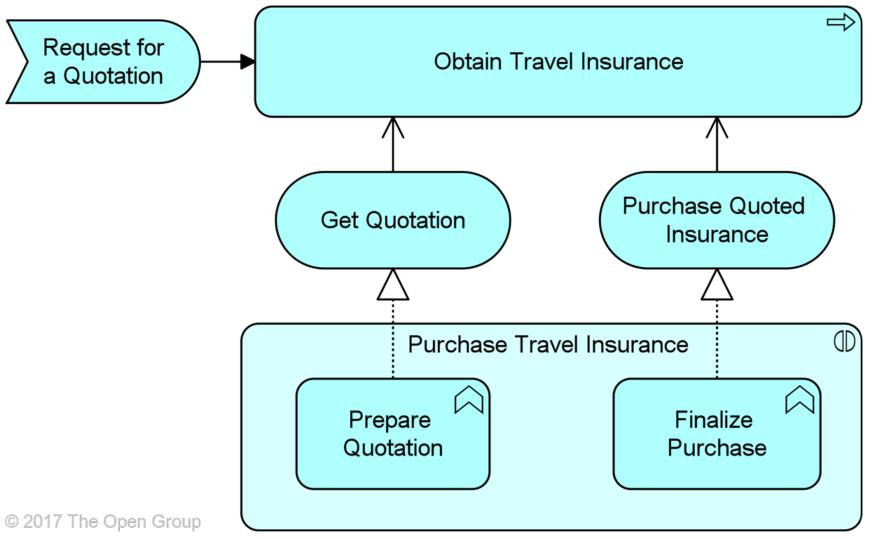


Behavior Elements

- An **application function** represents automated behavior that can be performed by an application component.
- An application interaction represents a unit of collective application behavior performed by (a collaboration of) two or more application components.
- An application process represents a sequence of application behaviors that achieves a specific outcome.
- An application event is an application behavior element that denotes a state change.
- An application service represents an explicitly defined exposed application behavior.



Example Behavior Elements

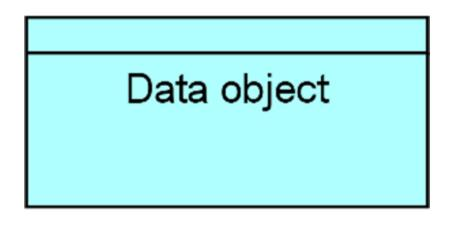


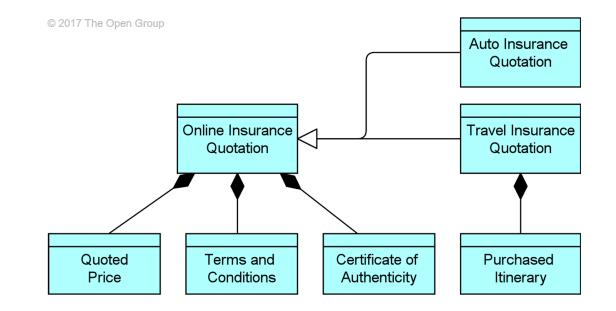
NICAT versità di Camer

1336

Passive Structure Elements



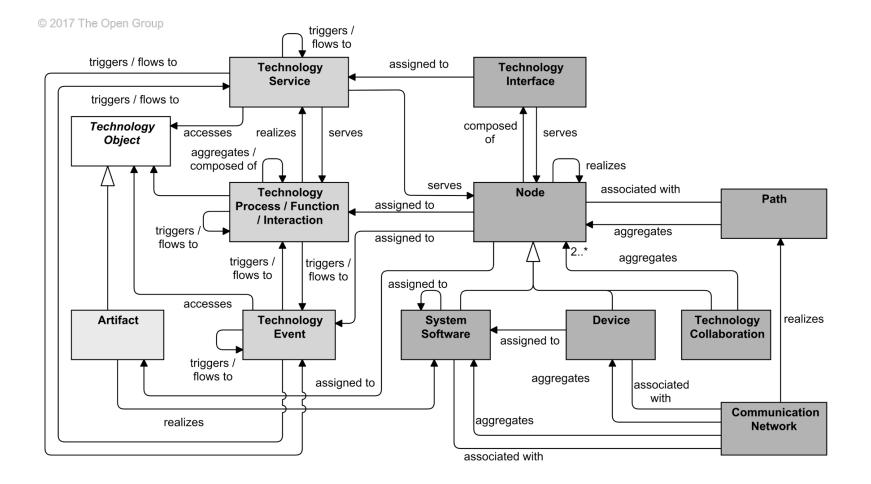




1336

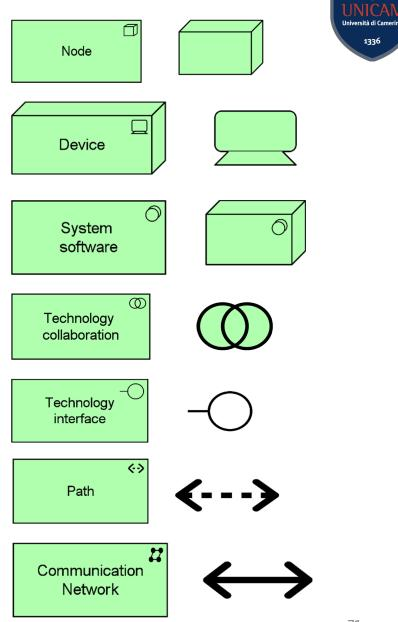


Technology layer

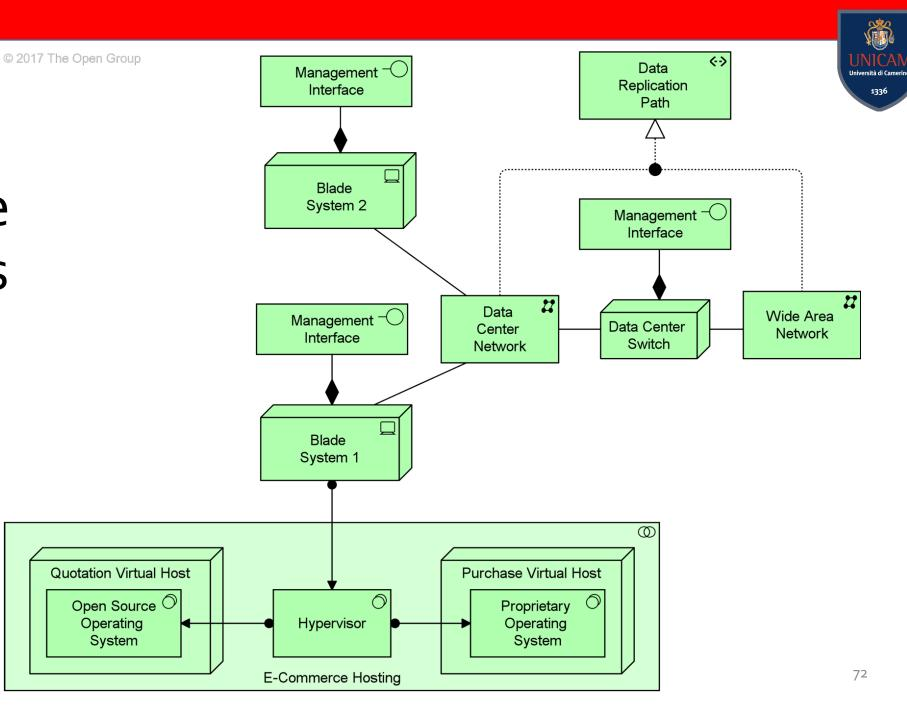


Active Structure Elements

- A node represents a computational or physical resource that hosts, manipulates, or interacts with other computational or physical resources.
- A device is a physical IT resource upon which system software and artifacts may be stored or deployed for execution.
- System software represents software that provides or contributes to an environment for storing, executing, and using software or data deployed within it.
- A technology collaboration represents an aggregate of two or more nodes that work together to perform collective technology behavior.
- A technology interface represents a point of access where technology services offered by a node can be accessed.
- A path represents a link between two or more nodes, through which these nodes can exchange data or material
- A communication network represents a set of structures that connects computer systems or other electronic devices for transmission, routing, and reception of data or data-based communications such as voice and video

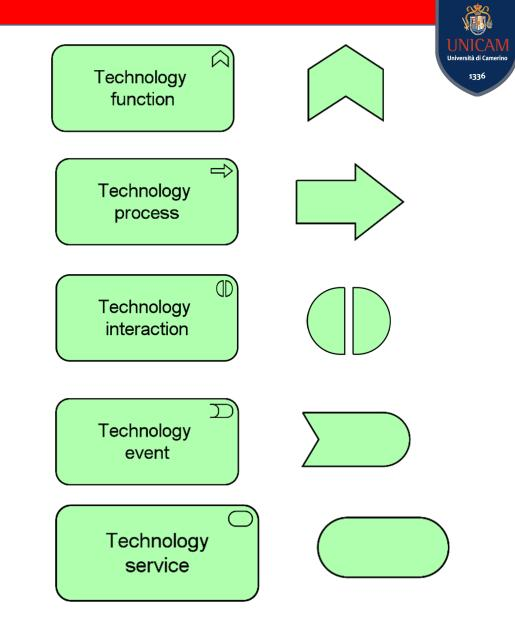


Example ^{© 2017 T} Active Structure Elements



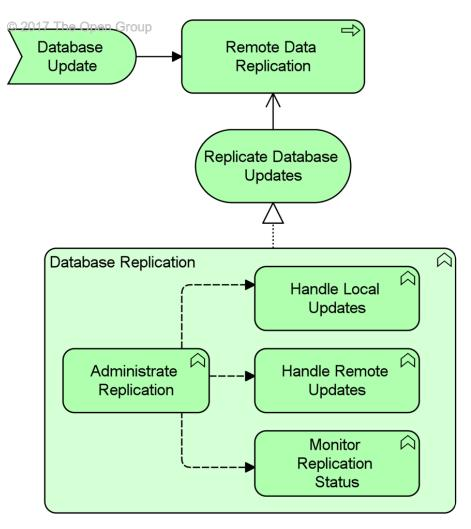
Behavioral Elements

- A technology function represents a collection of technology behavior that can be performed by a node.
- A technology process represents a sequence of technology behaviors that achieves a specific outcome.
- A technology interaction represents a unit of collective technology behavior performed by (a collaboration of) two or more nodes.
- A technology event is a technology behavior element that denotes a state change.
- A technology service represents an explicitly defined exposed technology behavior.





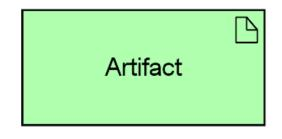
Example Behavioral Elements

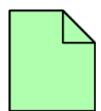


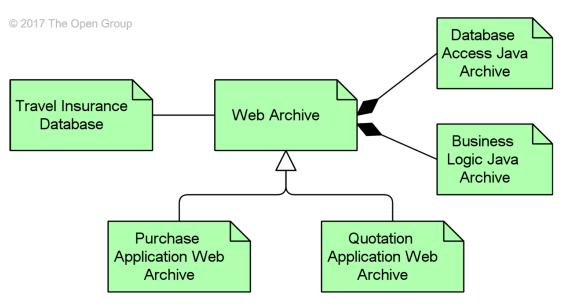
Passive Structure Elements



An artifact represents a piece of data that is used or produced in a software development process, or by deployment and operation of an IT system

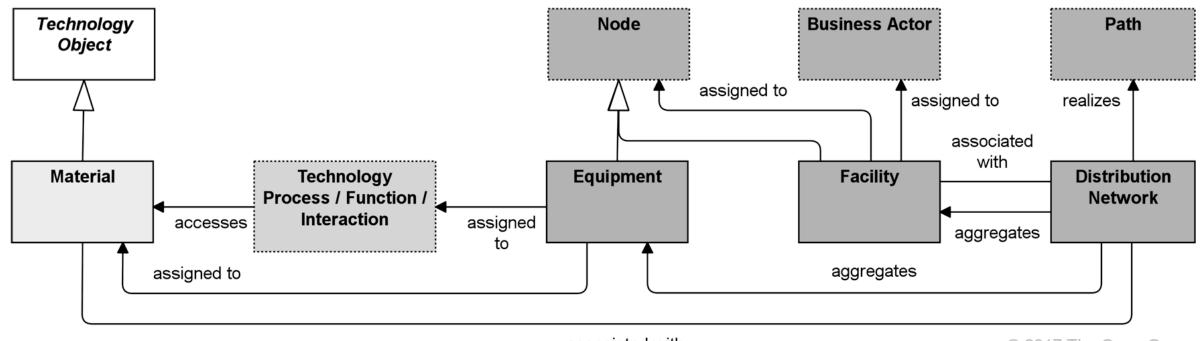








Physical elements



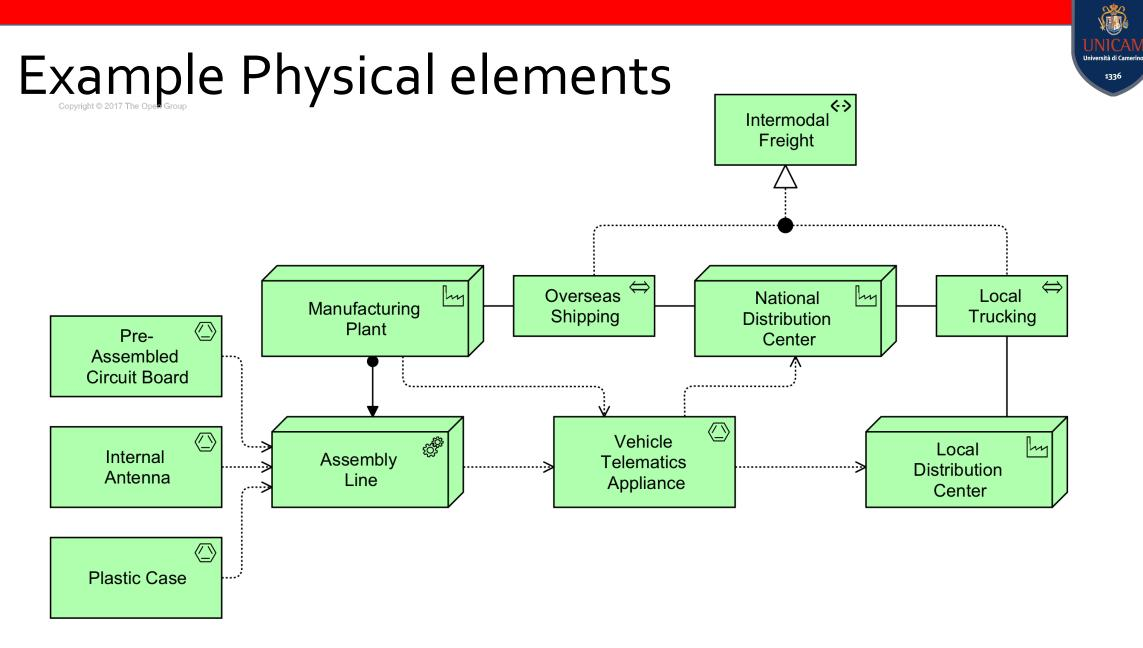
associated with

© 2017 The Open Group



Physical elements

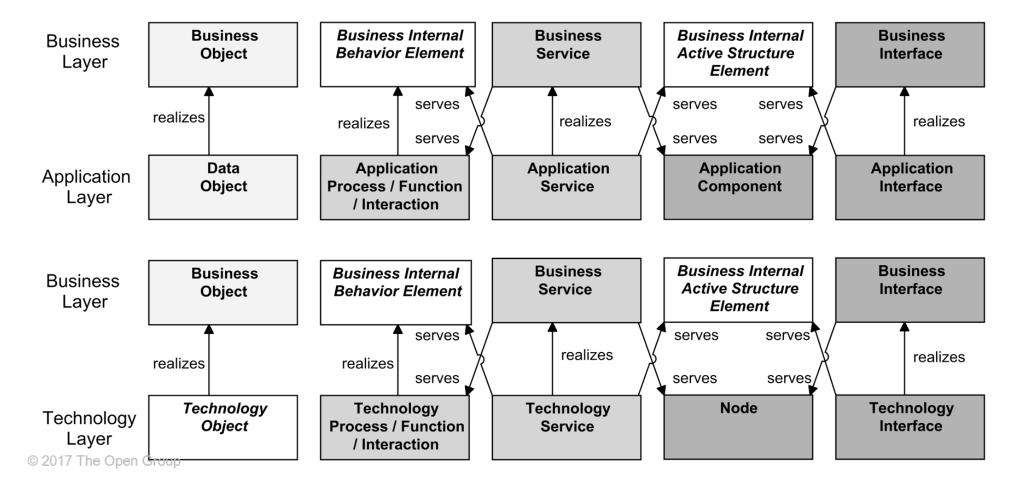
Element	Definition	Notation
Equipment	One or more physical machines, tools, or instruments that can create, use, store, move, or transform materials.	Equipment
Facility	A physical structure or environment.	Facility
Distribution network	A physical network used to transport materials or energy.	Distribution network
Material	Tangible physical matter or physical elements.	Material



Cross-Layer Dependences

- Alignment of Business Layer and Lower Layers
- Alignment of Application and Technology Layers

Alignment of Business Layer and Lower Layers

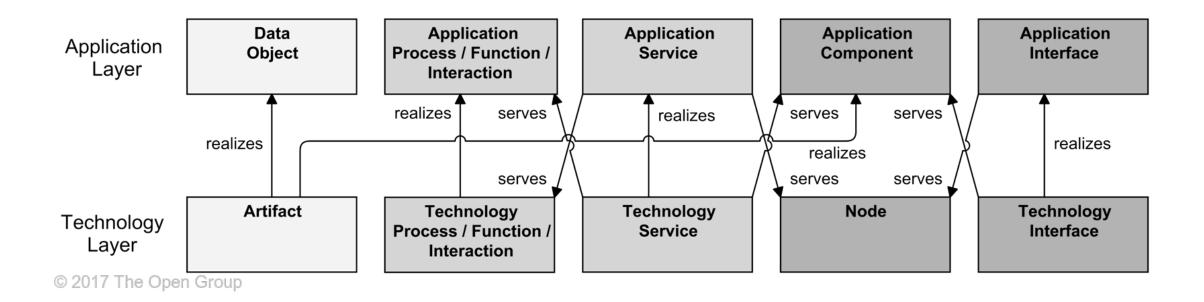


Ŵ

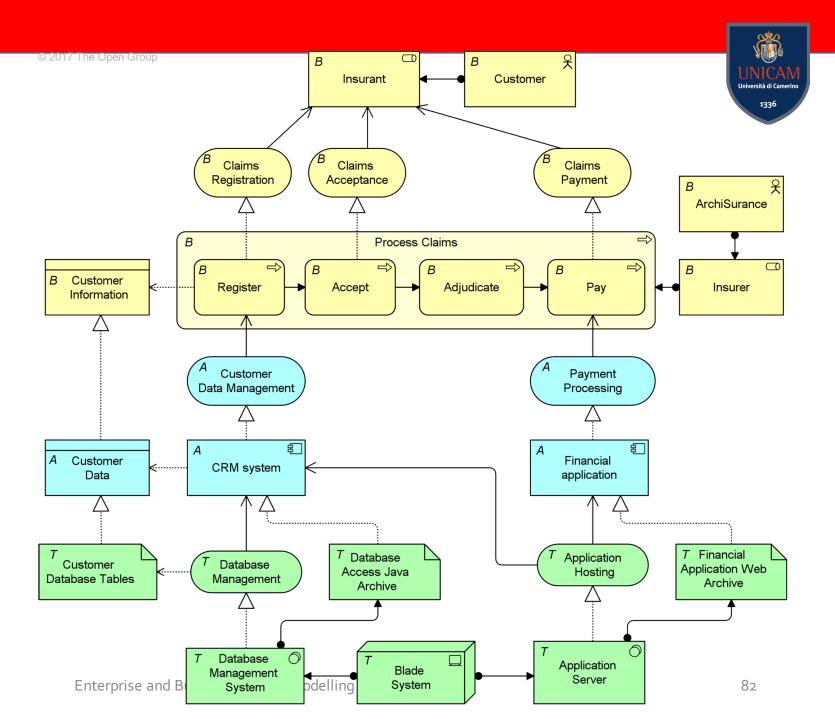
UNICAN Università di Camerino 1336



Alignment of Application and Technology Layers

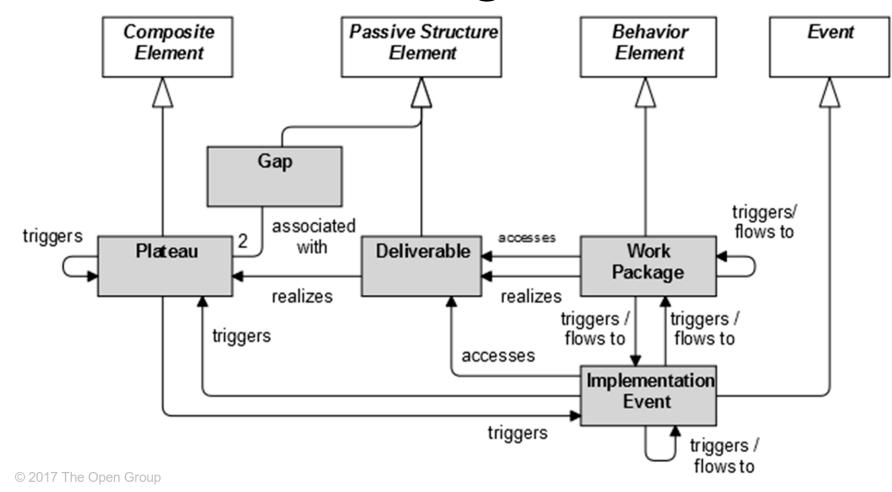


Examples of Cross – Layer Alignment





Implementation and Migration Metamodel



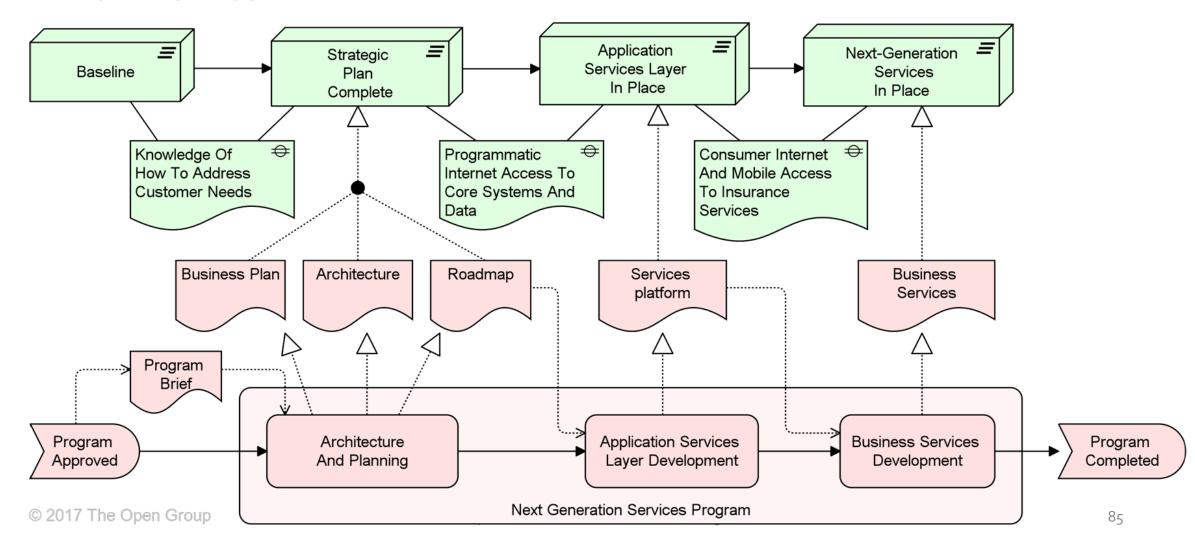


Implementation and Migration Elements


Element	Definition	Notation
Work nackage	A series of actions identified and designed to achieve specific results within specified time and resource constraints.	Work package
Deliverable	A precisely-defined outcome of a work package.	Deliverable
Implementation event	A behavior element that denotes a state change related to implementation or migration.	Implementation event
Plateau	A relatively stable state of the architecture that exists during a limited period of time.	Plateau =
Gap	A statement of difference between two plateaus.	Gap 🗢



Example Implementation and Migration Elements







Questions?