

Project Planning and Activities

Andrea Polini

Software Project Management MSc in Computer Science University of Camerino

Planning and Activites

SPM@UNICAM 1/32

・ロト ・ 四ト ・ ヨト ・ ヨト

Step 3: Analyse project characteristics

- Distinguish the project as either objective or product driven
- Analyse other project characteristics (e.g. safety critical?)
- Identify high level project risks e.g. acceptance from users
- Take into account user requirements concerning implementation and methodologies
- Select development methodology and life-cycle approach
- Review overall resource estimates

Step 4: Identify project product and activities

Identify and describe project products (or deliverables)

- work will produce intermediate products documents, software, test suites, etc . . .
- Product Breakdown Structure (PBS)
- to each product should be described with a name, purpose, derivation, composition, form, standards, quality criteria to decide if it is acceptable
- Occument generic product flows relations to be described with Product Flow Diagram (PFD)
- 8 Recognize product instances
- Produce ideal activity network
- Modify the ideal to take into account need for stages and checkpoints

Activity Planning

ldre		

2

イロト イヨト イヨト イヨト

Detailed planning

A detailed project planning requires to precisely define start and end of activities. This will permit to:

- ensure that the appropriate resources are available when required
- avoiding activities competing for the same resources at the same time
- produce a detailed schedule showing which staff carry out each activity
- produce a detailed plan against which actual achievement may be measured
- produce a timed cash flow forecast
- replan the project in case of drift from the plan

Planning generally aims at shortening project duration. One strategy, when possible, is to put activities in parallel

Before the start of the project (project execution) the plan should define when each activity will start and end, and when and how much each resource will be required. Then the scheduling proceed in 4 consecutive steps:

- what activities need to be carried on, and build an ideal activity plan - infinite resources
- Consider for each activity the associated risks, and then revise the plan
- Now consider the real resources that will be available to run the project, and put constraints related to their availability. The result constitutes the scheduling of the project

Anc		

Network planning models

Activities and relations are modeled as a network – the "Critical Path Method" can then applied to derive **the ideal activity plan**.

Network characteristics:

- one start and one end
- nodes have a duration
- links have no duration
- An arrows originating in A and ending in B affirm that B cannot start until A has not finisced
- no loop
- no dangling activities

Earliest Start	Duration	Earliest Finish		
Activity label, activity description				
Latest Start	Float	Latest Finish		

Project duration and definition of activities start/end

	Activity	Duration (weeks)	Precedents
Α	Hardware selection	6	
В	System Configuration	4	
С	Install Hardware	4	A
D	Data Migration	4	В
Е	Draft Office Procedures	3	В
F	Recruit Staff	10	
G	User Training	3	E,F
Н	Install and Test System	2	C,D

In order you can apply:

- Forward pass
- Backward pass
- Critical path identification
- Activity float identification free float and interferring float
- Shortening project duration and conflicts handling

Andrea Polin

CPM Method

Exercise

Let's consider a project in which the foreseen activities and dependencies are the ones specified in the Table, where the duration is expressed in weeks:

Task	Duration	Effort	Depends on
T1.1	10	20 SD/10 JD	
T1.2	12	24 SD/12 JD	
T1.3	6	6 SD/0 JD	T1.1
T1.4	2	2 SD/2 JD	
T2.1	2	4 SD/2 JD	
T2.2	6	12 SD/6 JD	T1.3,T2.3
T2.3	8	0 SD/8 JD	T2.1
T3.1	4	12 SD/8 JD	T1.2, T1.4
T3.2	16	0 SD/32 JD	T3.1
T4.1	6	12 SD/6 JD	T3.2
T4.2	4	8 SD/0 JD	T2.2

Report the CPM network and derive the total duration of the project, as well as the various floats for each activity

which is the CP? Can the duration be reduced?

It is possible to use alternative representations where activities are used to mark arcs. Nodes are now representing start/end of activities. Similar analysis can be carried on

 carefully consider unnecessary constraints introduced by the representation and use dummy activities

・ロト ・ 四ト ・ ヨト ・ ヨト

General recommendations:

- Project can start when at least one activity is ready to start and it finishes when all the activities are declared completed
- Activities start event could depend on the availability of specific artefacts and/or dependencies from other activities (dependencies). Activities has to be considered like functions that takes input and manipulate them to produce output
- Decomposition follows a top-down approach to derive a Work Breakdown Structure (WBS)
- The final elements of an activity decomposition are generally referred as tasks
- The starting input to this activity is the Requirements Breakdown Structure (RBS)

RBS is a hierarchical structure used to decompose requirements

Objectives of Activity Planning and use of WBS

Why it is generally important to derive a detailed plan for a project:

- Feasibility assessment
- Resource allocation
- Detailed costing
- Motivation
- Coordination

3

Objectives of Activity Planning and use of WBS

Why it is generally important to derive a detailed plan for a project:

- Feasibility assessment
- Resource allocation
- Detailed costing
- Motivation
- Coordination

The WBS can be used as:

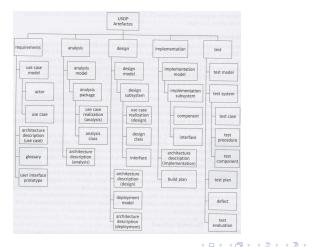
- a Thought-process tool
- a Architectural-design tool
- a Planning tool
- a Project-status-reporting tool

Activities identification its a team activity that are generally performed using brainstorming based techniques. Three approaches to activity identification:

- Product based what subproducts we need to produce
- Activity based what to do
- Hybrid based
- Organizational based when the organization is distributed and functional units are not overlaps more branches.

Product based approach

In general deliverables are identified. This are intermediate artefacts needed to produce the final result:

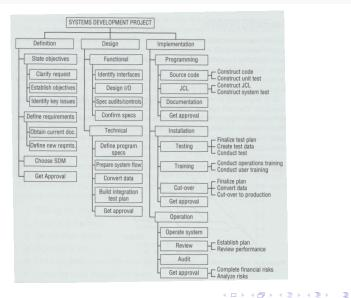


frea	

SPM@UNICAM 14/32

э

Activity based approach – waterfall

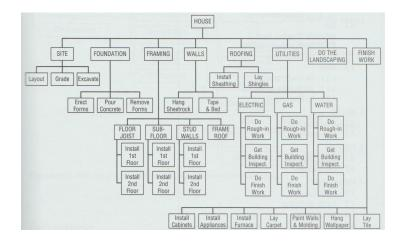


roa	

SPM@UNICAM 15/32

Hybrid based approach

How to build a house:



э

・ロト ・ 四ト ・ ヨト ・ ヨト

Hybrid based approach

Same project ... different view:

1. SITE PREPARATION

- 1.1 Layout
- 1.2 Grading
- 1.3 Excavation
- 2. FOUNDATION
 - 2.1 Erect Forms
 - 2.2 Pour Concrete
 - 2.3 Remove Forms
- 3. FRAMING
 - 3.1 Floor Joists 3.1.1. Install First-Floor Joists
 - 3.1.2. Install Second-Floor Joists
 - Cubileering
 - 3.2 Subflooring
 - 3.2.1. Install First-Floor Subflooring
 - 3.2.2. Install Second-Floor Subflooring
 - 3.3 Stud Walls 3.3.1. Erect First-Floor Stud Walls
 - 3.3.2 Frect Second-Floor Stud Walls
 - 3.4 Frame the Roof
- 4. UTILITIES
 - 4.1 Electrical
 - 4.1.1. Do Rough-in Work
 - 4.1.2. Get Building Inspection
 - 4.1.3. Do Finish Work

4.2 Gas 4.2.1. Do Rough-in Work 4.2.2. Get Building Inspection 4.2.3. Do Finish Work 4.3 Water 4.3.1. Do Rough-in Work 4.3.2. Get Building Inspection 4.3.3. Do Finish Work 5 WALLS 5.1 Hang Sheetrock 5.2 Tape and Bed 6. ROOFING 6.1 Install Sheathing 6.2 Lav Shingles 7. FINISH WORK 7.1 Install Cabinets 7.2 Install Appliances 7.3 Install Furnace 7.4 Lav Carpet 7.5 Paint Walls and Molding 7.6 Hang Wallpaper 7.7 Lav Tile

8. LANDSCAPING

SPM@UNICAM 17/

э

In planning the activities best strategy is to use more than one strategy. Criteria to assess the work:

- Status and completion are measurable
- The activity is bounded
- The activity has a deliverable
- Time and cost are easily estimated
- Tasks duration is within acceptable limits
- Work assignments are independent

In planning the activities best strategy is to use more than one strategy. Criteria to assess the work:

- Status and completion are measurable
- The activity is bounded
- The activity has a deliverable
- Time and cost are easily estimated
- Tasks duration is within acceptable limits
- Work assignments are independent

In planning the activities best strategy is to use more than one strategy. Criteria to assess the work:

- Status and completion are measurable
- The activity is bounded
- The activity has a deliverable
- Time and cost are easily estimated
- Tasks duration is within acceptable limits
- Work assignments are independent

In planning the activities best strategy is to use more than one strategy. Criteria to assess the work:

- Status and completion are measurable
- The activity is bounded
- The activity has a deliverable
- Time and cost are easily estimated
- Tasks duration is within acceptable limits
- Work assignments are independent

In planning the activities best strategy is to use more than one strategy. Criteria to assess the work:

- Status and completion are measurable
- The activity is bounded
- The activity has a deliverable
- Time and cost are easily estimated
- Tasks duration is within acceptable limits
- Work assignments are independent

In planning the activities best strategy is to use more than one strategy. Criteria to assess the work:

- Status and completion are measurable
- The activity is bounded
- The activity has a deliverable
- Time and cost are easily estimated
- Tasks duration is within acceptable limits
- Work assignments are independent

< 回 > < 三 > < 三 >

In planning the activities best strategy is to use more than one strategy. Criteria to assess the work:

- Status and completion are measurable
- The activity is bounded
- The activity has a deliverable
- Time and cost are easily estimated
- Tasks duration is within acceptable limits
- Work assignments are independent

< 47 ▶

Step 5: Estimate effort for each activity

- Carry out bottom up estimates elapsed time vs. effort
- 2 Revise plan to create controllable activities
 - long activities make project control difficult
 - activities should not be running when checkpoints have been defined - it is generally a good idea to alienate activity reporting with monitoring and controlling activities

Estimating activity

Once the activities and tasks have been identified it is necessary to estimate:

- Duration of the tasks
- Resources needed to perform the tasks

Duration

Esteems defined considering an optimal and most effective allocation of resources. E.g. the case of moving a chair to the next room.

Anc		

Estimating activity

Once the activities and tasks have been identified it is necessary to estimate:

- Duration of the tasks
- Resources needed to perform the tasks

Duration

Esteems defined considering an optimal and most effective allocation of resources. E.g. the case of moving a chair to the next room.

Andrea Polin	

Estimating task duration

Six methods can be adopted to estimate the duration:

- Similarity to other tasks
- Historical data
- Expert Advice
- Applying the delphy techniques
- Applying the three-point technique
- Applying the wide-band delphi technique

Step 7: Allocate resources

Identify and allocate resources

Revise plans and estimate to take into account resource constraints - a needed expert could be fully booked in certain period

Introducing resources in planning

 Generally the estimations on duration includes some kind of estimation on the usage of resources in particular in reference to people. Nevertheless the resource dimension brings constraints on the derived plan.

Resources

A resource is any item or person required for the execution of the project When considered in planning (resource allocation) they result in the definition of a number of scheduling:

- activity schedule
- resource schedule
- cost schedule

Some resources will be required for the whole duration of the project, others are acquired and released, possibly more than once.

Introducing resources in planning

 Generally the estimations on duration includes some kind of estimation on the usage of resources in particular in reference to people. Nevertheless the resource dimension brings constraints on the derived plan.

Resources

A resource is any item or person required for the execution of the project When considered in planning (resource allocation) they result in the definition of a number of scheduling:

- activity schedule
- resource schedule
- cost schedule

Some resources will be required for the whole duration of the project, others are acquired and released, possibly more than once.

Typical resources

Resources can refer to:

- Labour to perform project activities full assignment vs. partial assignment to the project
- Equipment to be used to permit the work of labour (desks, workstations ...)
- Materials to be consumed during the project
- Space in particular if additional personnel units have to be recruited
- Services to be used during the project (e.g. confcall services)
- Time
- Money resource needed to retrieve other resources

The first required step is "resource identification". To do this we need to consider each single activity in the plan and define which are the needed resources

Stage	Activity	Resource	Days	Quantity	Notes
1		Project Manager	65 F/T		
	All	Workstation		17	Check for OS licenses
2	Planning	Senior Analyst	7 F/T		

Similar estimating strategies as for the task duration, can be adopted, once the duration has been established.

A	na	а	P	ור	In	

< ロ > < 同 > < 回 > < 回 >

Scheduling resources

After having identified the resources we use a bar chart to derive timewise the real needs ... we need to do it wisely

_	1	_	2		3		4		5	_	6		7	_	8		9		10	-	11		12	_	13		14	_	15	_	16
_	1		2		3	_	4	-	5	-	6	-	- /	_	8	_	9	_	10	_	11	_	12	-	13	_	14		15		16
Sve	tom	1 sp	ocif	icat	ion																										
Gys	len	i sp	ecii	icai		1	1	1		1	-																				
					2	1	-								-	-	-														
									n su																						
							_		2					1	_	_															
									n su																						
							_		1				_				_														
									n su																						
							2	2	1	1	1	1	1	1	1	1															
															Im	pler	nen	tΑ,	В												
															2	2	1														
															Im	pler	nen	t C													
															2	2	1														
																								Tes	st sy	ste	m				
							А	А																							
							в	в	A						в	в															
							С	с	в	A					С	С															
							D	D			A	Δ	Δ			D															
					А		E	E	D	С	в	в	в	A	E		Е														
					в	A	F		E					в		F															
0	0	0	0	0	2	_		_	_	_				_	_	_	2	0	0	0	0	0	0	0	0	0	0	0	0	0	0
0	1	0	2	0	2		4	-	5	_	6	_	7	_	8	_	2	_	10	-	11	_	12		13	0	14		15	0	16
		num			3		4	_	5	_	0	_		_	0		9		10				12		13		14		10	_	10

Scheduling resources

After having identified the resources we use a bar chart to derive timewise the real needs ... we need to do it wisely

	1		2		3		4		5		6		7		8		9		10		11		12		13	_	14		15		16
			-	_	-				-	_	-				-		-														
Svst	em	n spi	ecifi	icat	ion																										
					2	1	1	1	1	1																					
					-					sigr	1 511	hsv	ster	hΑ																	
										2					1	1	_														
									2	2	_		ı su																		
												sigi 1		usy: 1			1														
							-						- 1			1	1														
										ibsy:							-														
							2	2	1	1	1	1	1	1	1	1						_	_	_	_	_	_	_			
																					Α,	в						-			
																			2					_	_	_	_	_			
																		plen		t C											
																	2	2	1								_	_	_	_	
																								Tes	t sy:	ster	m				
									А	А	А							А													
							А	А	в	в	в	А	А	А	А	А	А	в	А												
					А		в	в	С	С	С	в	в	в	в	в	в	С	в												
					в	А	С	С	D	D	D	С	С	С	С	С	С	D	С	А											
0	0	0	0	0	2	1	3	3	4	4	4	3	3	3	3	3	3	4	3	1	0	0	0	0	0	0	0	0	0	0	0
	1		2		3		4		5		6		7		8		9		10		11		12		13		14		15		16

Andrea Polini

In scheduling the engagement personnel it is worth to consider

- Recruiting staff has a cost
- "familiarisation" has a cost
- idle time of personnel could be charged on the project budget
- at a certain stage assigned personnel will have a "first and last name"

Optimisations

Finding the best allocation is difficult and time consuming

- Reduce maximum number of resource usage
- Reduce idle time for resources
- Reduce context switch for resources
- Possible optimisation strategies suggest to:
 - Move activities within their float
 - Split activities

Additional constraints are introduced if allocation has to be based on individuals

drea	

< 回 > < 三 > < 三 >

Finding the best allocation is difficult and time consuming

- Reduce maximum number of resource usage
- Reduce idle time for resources
- Reduce context switch for resources
- Possible optimisation strategies suggest to:
 - Move activities within their float
 - Split activities

Additional constraints are introduced if allocation has to be based on individuals

< ロ > < 同 > < 回 > < 回 >

Allocating strategies

It is useful to prioritize activites so that resources can be allocated on competing activites in some rational order

Rule of thumb

Priority must almost always be to allocate resources to critical path activities and then to those activities that are most likely to affect others

General strategies

- Total float priority: activities are ordered according to their total float, those with the smallest total float having the highest priority. As scheduling proceeds, activities will be delayed if resources are not available and the total float is reduced accordingly
- Ordered list priority: activities that can proceed at the same time are ordered according to a set of simple criteria (e.g. Burman proposal):
 - shortest critical activity
 - critical activities
 - shortest non-critical activities
 - non-critical activity with least float
 - non-critical activity

Generation of new critical activities

Scheduling resources can create new critical paths:

- delaying an activity using all the available float
- resource allocation can transform an activity into critical as consequence of resource release related to a critical activity

< ロ > < 同 > < 回 > < 回 >

Often individuals are not considered the same "as resources". Skill and experience are generally important factors considered in resource allocation

- Availability: check departmental work plan and act wisely
- Criticality: more experienced on critical path
- Risk: more experienced on more complex and risky activities
- Training: junior staff on non critical activities permits to foresee training activities
- Team building: the team makes the project, allocation of people should consider this aspect

After having allocated the resources to activities and having defined a schedule it is possible to derive the cost schedule for the project on a weekly or monthly bases:

- Staff costs
- Overheads
- Usage charges

Scheduling decisions affect costs so it can be the case that it is necessary to revise it in order to optimize costs and the corresponding cash flow

With respect to the previous plan consider the effort expressed in the following table in terms of needed Senior Developers (SD - 500%/d) and Junior Developers (JD - 300%/d) :

Activity	Senior Dev.	Junior Dev.	Notes
	(days)	(days)	
T1.1	5	7,5	Contemporary not less than 2 and not more than 4
T1.2	2,5	0	Uniform distribution
T1.3	0	8,5	Uniform distribution
T1.4	25	12,5	Uniform distribution
T1.5	10	10	Uniform distribution
T2.1	8	2	Uniform distribution SD - Only last days JD with UD
T2.2	4	4	Uniform distribution
T2.3	0	12	Uniform distribution
T3.1	4,5	0	Uniform distribution
T3.2	8	8	Uniform distribution (JD after SD)
T3.3	0	11,5	Uniform distribution
T3.4	7,5	0	Uniform distribution
T4.1	8	12	Uniform distribution
T4.2	8	12	Uniform distribution
T4.3	8,5	17	Uniform distribution

Provide a possible allocation of resources respecting the following constraints:

- only activity T2.1 can be split in subactivities
- the company does not have more than x Senior Developers and y Junior Developers, and no recruiting is foreseen
- Compute the total cost for the project as well as the weekly and cumulative cash flow

Are there any possible issue of "pick-release" for resources?

Planning and Activites	SPM@UNICAM	33/32